#### Pittcon 2005 Abstract 700-1

#### Improved Analysis of Sulfur Compounds in Gasoline and Diesel Matrices Using the Pulsed Flame Photometric Detector (PFPD)

Laura Chambers and Michael L. Duffy





#### Pulsed Flame Photometric Detector

- The PFPD, the next generation of Flame Photometric Detectors (FPD), has gained acceptance for analysis of sulfur in petrochemical matrices
- PFPD advantages over standard FPD
  - 10-fold increase in sensitivity
  - 10-fold increase in selectivity
  - Linear, equimolar response not possible with the FPD
  - Self-cleaning, low maintenance
    - Long-term stability
  - Wide range of sulfur concentrations, single-digit ppb sulfur for single components to % total sulfur
  - Wide range of matrices, gas phase to high MW



## Analytical Challenge

- Until recently, analyzing for low level sulfur in gasoline was difficult
  - High-level sulfur in gasoline has always been possible

High concentrations of low-molecular-weight hydrocarbons in gasoline can co-elute with sulfur compounds and have the potential to quench, or reduce, the sulfur signal

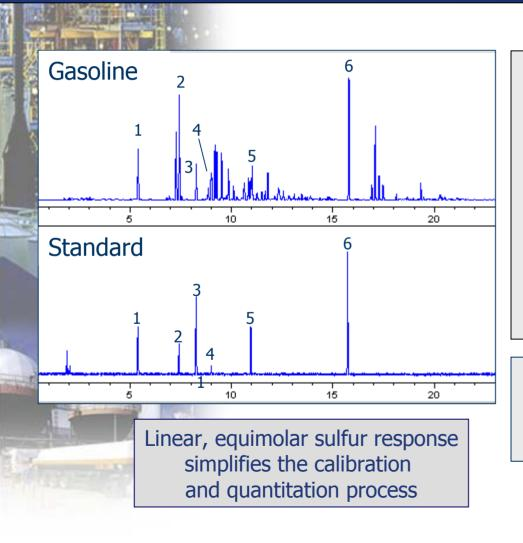


### Analytical Challenge

- Simple modifications to the PFPD configuration allow analysis of low-level sulfur in gasoline with little or no quenching
- Single-digit ppm total sulfur in gasoline
  - 10-ppb sulfur for individual compounds
- At least a 20-fold increase in sensitivity



## Analysis of Gasoline



Specific compounds can be quantified using individual RFs:	
Thiophene	7.2 ppm S
3-Methylthiophene	12.2 ppm S
THT	4.1 ppm S
2-Ethylthiophene	5.3 ppm S
2,3,5-Trimethylthiophene	4.9 ppm S
Benzothiophene	18.5 ppm S

Or, total sulfur can be quantified using an average RF: Total sulfur = 175 ppm sulfur



### Hydrocarbon Quenching

The common terms "hydrocarbon quenching" and "quenching" refer to reduction of the sulfur signal by a co-eluting hydrocarbon Two conditions must occur for quenching to take place

- Co-elution with sulfur peak
- High concentration of hydrocarbon



#### Hydrocarbon Quenching

Occurs because HC consumes all available oxygen during the combustion process Hydrocarbon not completely oxidized to CO<sub>2</sub> Incomplete combustion leads to formation of excess CO



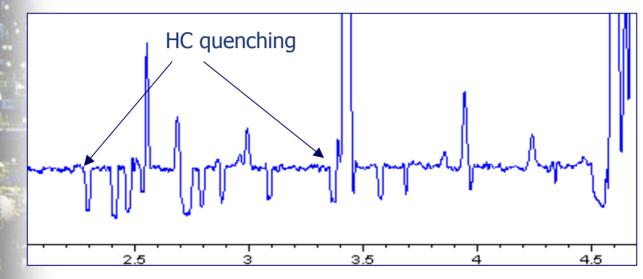
## Hydrocarbon Quenching

Presence of incompletely combusted CO allows competing side reactions

- $CO + S + M \rightarrow COS + M$
- $CO + S_2 \rightarrow COS$
- These sulfur scavenging reactions reduce sulfur available to form S<sub>2</sub>\*, the emitting species
- Loss of S<sub>2</sub>\* causes reduction of the sulfur signal



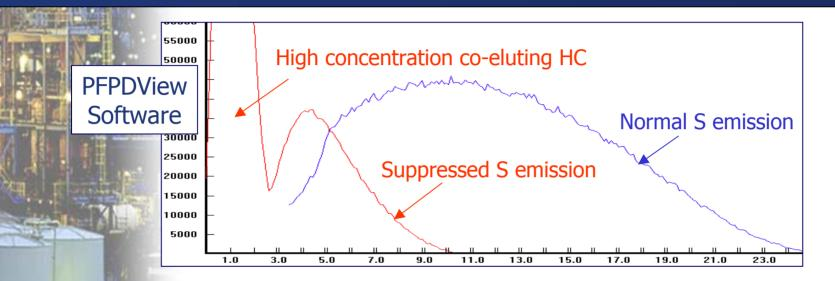
## Identification of Quenching



#### **Identification**

- Dips in baseline of sulfur chromatogram caused by HC quenching of background emissions
- Background emissions come from trace amounts of sulfur in gases, ferrules, stainless steel, sample pathway, column, etc.
- Indicates conditions exist that <u>may</u> quench the targeted sulfur signal as well
  O+Analytical (

# **Confirmation of Quenching**



#### **Confirmation**

- Use PFPDView software to confirm quenching
- Sulfur emission suppressed by the presence of large amounts of co-eluting hydrocarbon
- Shortened emission delay, <25 msec
- Degree of quenching varies with amount of HC
- Use dual-gate ratio technique

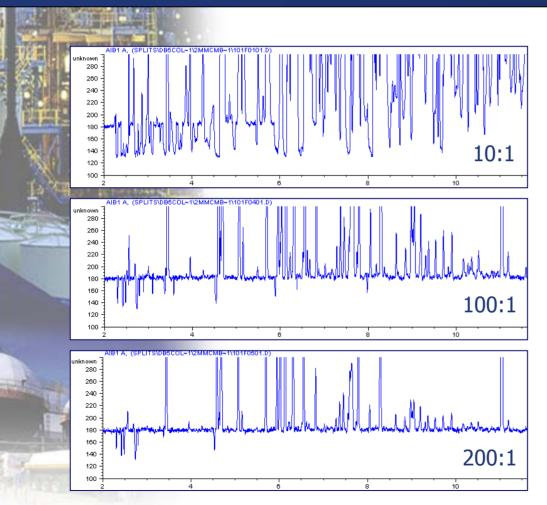


# GC Techniques to Minimize Quenching

- Two GC techniques reduce or minimize the quenching effect
- Increase split ratios
  - Pro: Decreases HC to the detector, fewer competing reactions, less or no quenching
  - Works well for high-sulfur gasoline
  - Con: Also decreases amount of sulfur to the detector, raising detection limits
- Column selection
  - Pro: Chromatographically resolve sulfur from the main HC peaks to eliminate quenching
  - Con: Method development to find the right column



## **Increased Split Ratio**

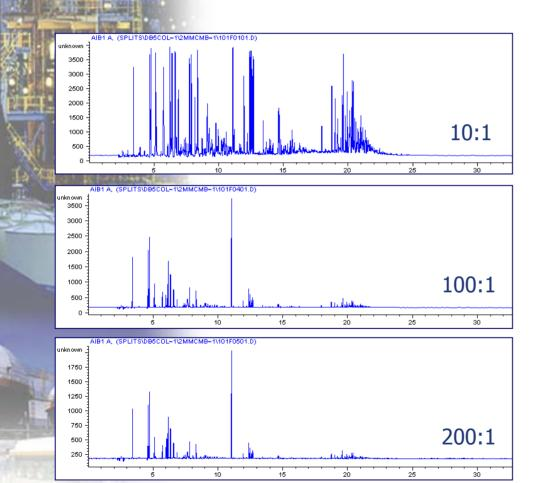


#### S baseline at varied split ratios

- Shown here: 1-µL gasoline injection, variable split ratios, zoom in on sulfur baseline
- Increasing the split ratio decreases the amount of HC to the detector
- HC quenching identified by dips in the chromatogram
- Only minimal potential for quenching observed with a 200:1 split



## **Increased Split Ratio**



#### S signal at varied split ratios

- Full sulfur signal with sulfur saturation in the first half of the chromatogram
- Higher split decreases the amount of sulfur on the column
- All sulfur peaks are on scale at a 200:1 split ratio
- A good choice for high-sulfur gasoline like this one
  - High ppm to %
- Not good for low-sulfur samples

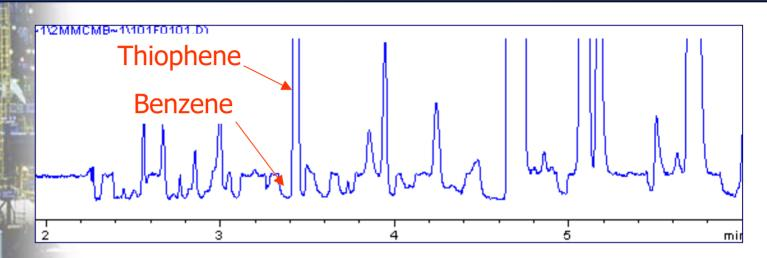


#### **Column Selection**

- In gasoline, only a few "critical pairs" of HC/sulfur are subject to quenching
  - Benzene and thiophene
  - Toluene and methylthiophene
- They occur early in the chromatogram, where the highest concentration of HC exists
  - Less quenching potential later in the chromatogram
- Use a slightly more polar GC column with thick film to chromatographically separate the "critical pairs"
- No co-elution  $\rightarrow$  no quenching



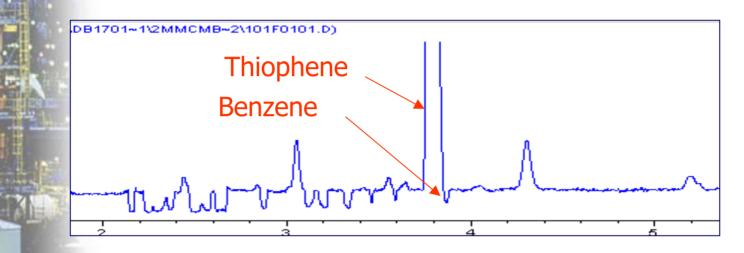
# "Critical Pair" Example



- 1-µL injection, split 10:1 onto a nonpolar, 5% phenyl methylpolysiloxane column (e.g., Rtx-5 or DB-5)
- Benzene and thiophene co-elute
- High concentration of benzene identified by a dip in the sulfur baseline
- Signal of the co-eluting thiophene was suppressed (reduced), but still visible



# "Critical Pair" Example



- 1-µL injection, split 10:1 onto a thick film column, slightly more polar
- Longer GC run
- Better separation between benzene and thiophene
- Minimizes or eliminates potential for quenching
- E.g., Rtx-35, DB-35, Rtx-17, DB-17



# **PFPD** Techniques to Minimize Quenching

Chromatographic separation of sulfur and HC minimizes the potential for quenching, but does not address the root cause

Three PFPD techniques to reduce or completely eliminate the quenching effect

- 3-mm combustor
- Adjust H<sub>2</sub>/air ratio of combustor gas to increase the amount of air
- Modified gate selection

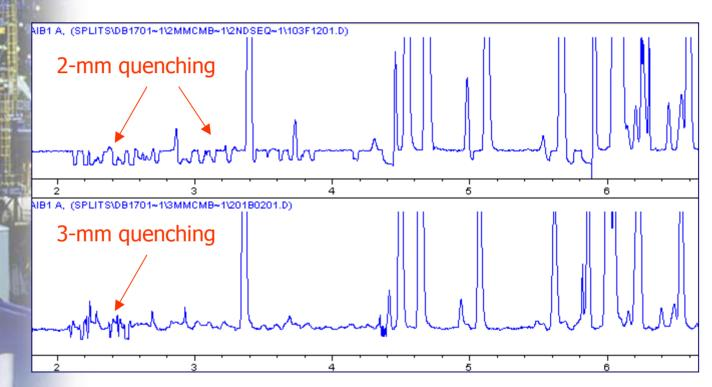


## 3-mm Combustor

- 2-mm combustor used for most S applications
  - Relatively cool flame conditions favor extended lifetime of  $S_2^*$
- The larger 3-mm combustor creates flame conditions that favor hotter post-pulsed flame temperature
  - Less effective heat transfer to walls
- Thermodynamic conditions unfavorable for scavenging of sulfur atoms and formation of COS (quenching)



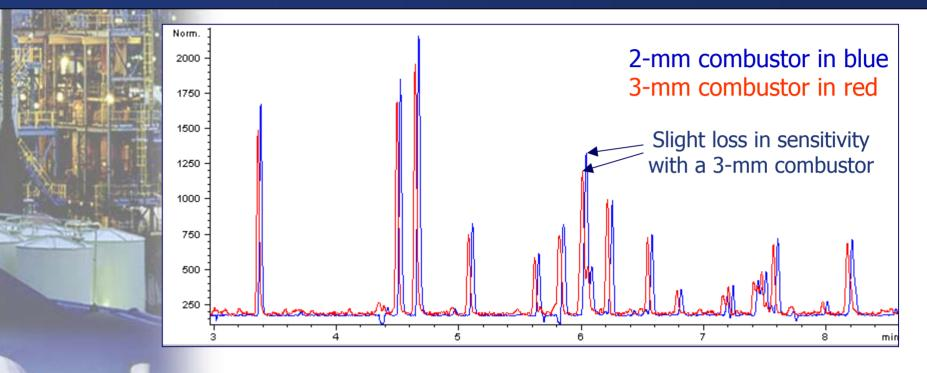
#### 3-mm Combustor



- High-sulfur gasoline, 1-µL injection, split 25:1
- 2-mm and 3-mm combustors, identical GC conditions
- Quenching significantly reduced using a 3-mm combustor



#### 3-mm Combustor



- 1-µL injection of high-sulfur gasoline, split 100:1
- 2-mm combustor vs. 3-mm combustor
- Identical GC conditions
- Slight reduction in sensitivity using a 3-mm combustor



# H<sub>2</sub>/Air Ratio

Slightly more air-rich combustor gas also favors more complete combustion of HC

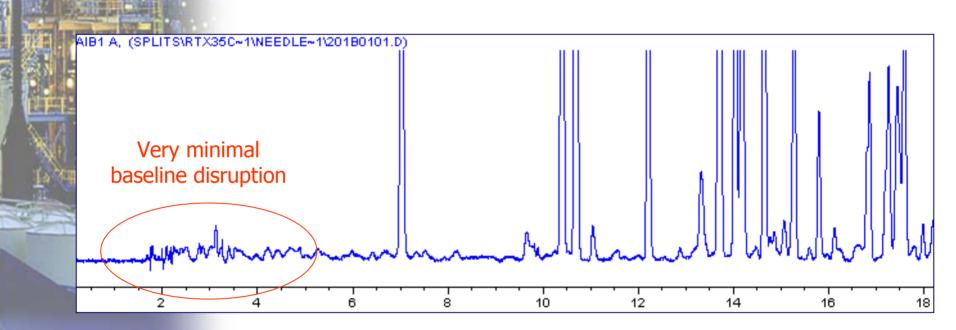
- Increase "Air1" by 1.0 to 1.5 mL/minute

Heats the post-pulsed flame gases to suppress COS formation

- Added air converts CO to CO<sub>2</sub> thus suppressing formation of competing COS
- Significantly reduces quenching when used with the 3-mm combustor



# H<sub>2</sub>/Air Ratio



- 1-µL gasoline injected, <u>split 10:1</u>, Rtx-35MS column
- 3-mm combustor, 1.0 mL/minute additional "Air1"
  - Quenching all but eliminated using this combination of techniques

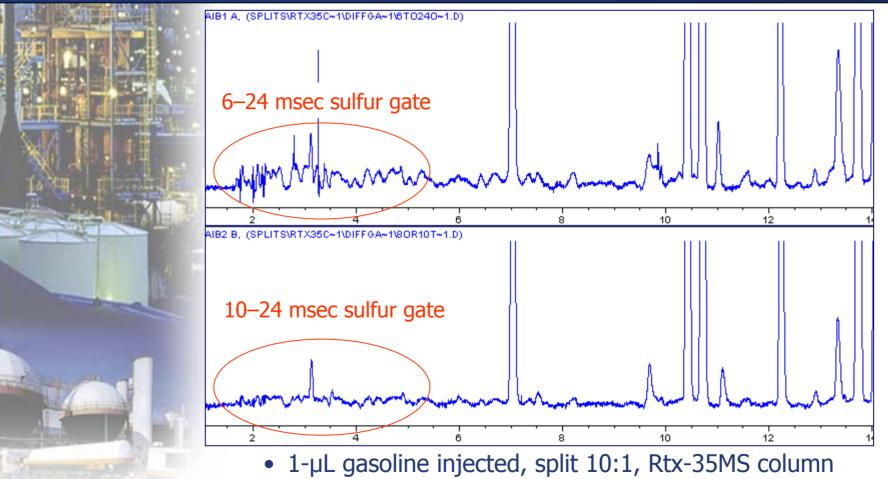


#### **Modified Gate Selection**

- Slight disruption in the early part of chromatogram is due to "gate invasion"
- Flame propagation through the combustor may be slowed if any residual incompletely combusted HC remains
  - Appears as slightly disrupted baseline
- Move the sulfur gate back to avoid "gate invasion"
- Reduce the gate end, where the quenching effect is highest
  - Stop at 18 msec instead of 24 msec



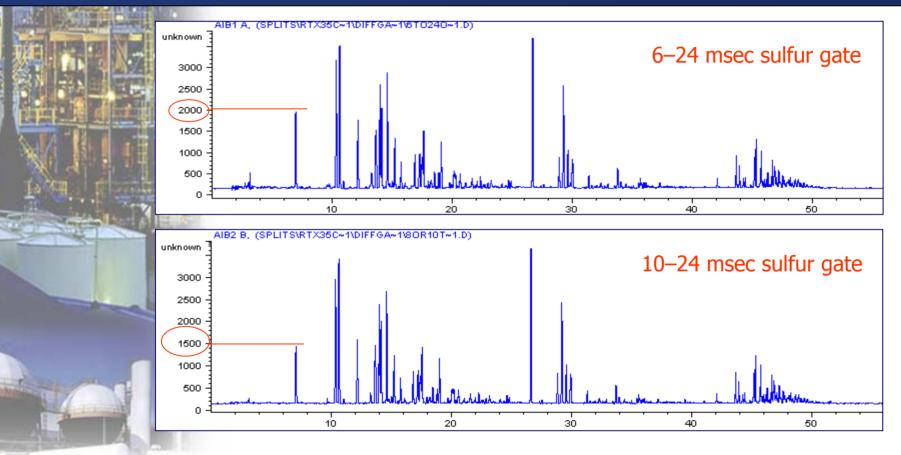
#### **Modified Gate Selection**



- 3-mm combustor, air-rich combustor gas
- S/N remains the same, no loss of sensitivity

O·I·Analytical

#### **Proper Gate Selection**

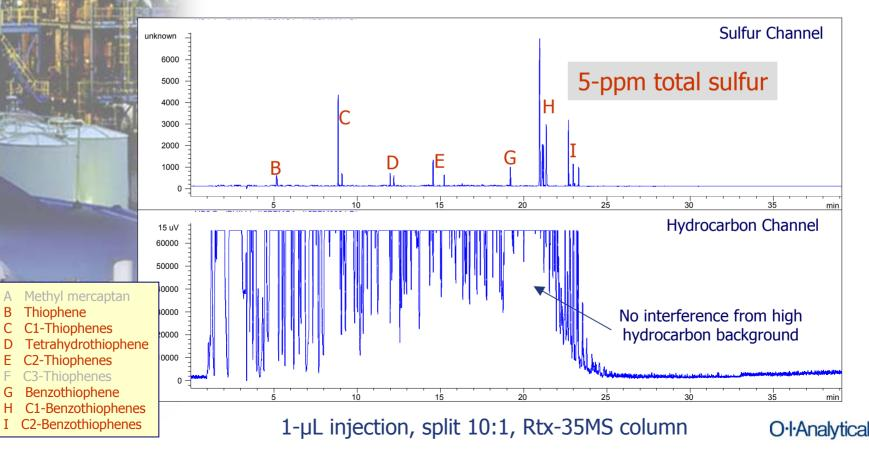


- Slight reduction in peak height with a shorter gate
- Simultaneous reduction in noise
- S/N remains the same; no loss in sensitivity

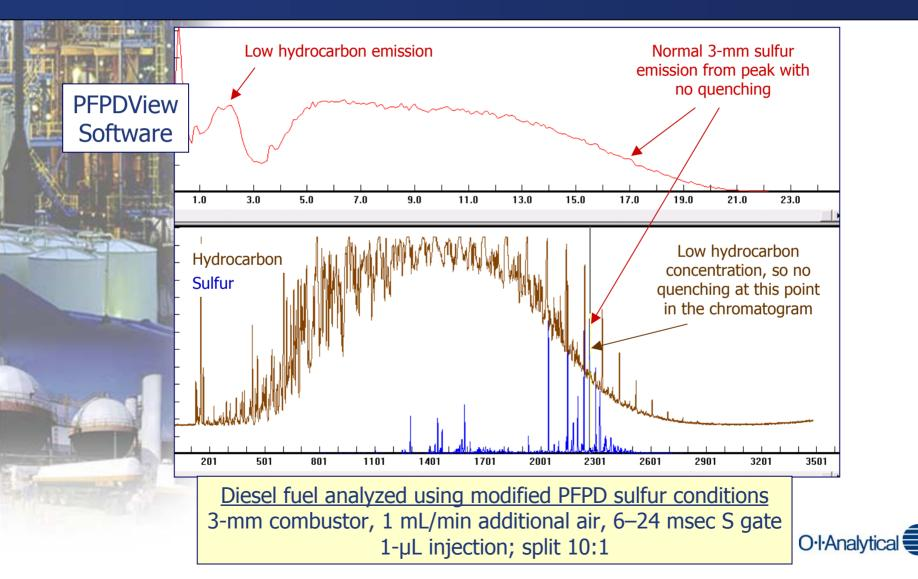


#### Analysis of Gasoline, 5-ppm Total Sulfur

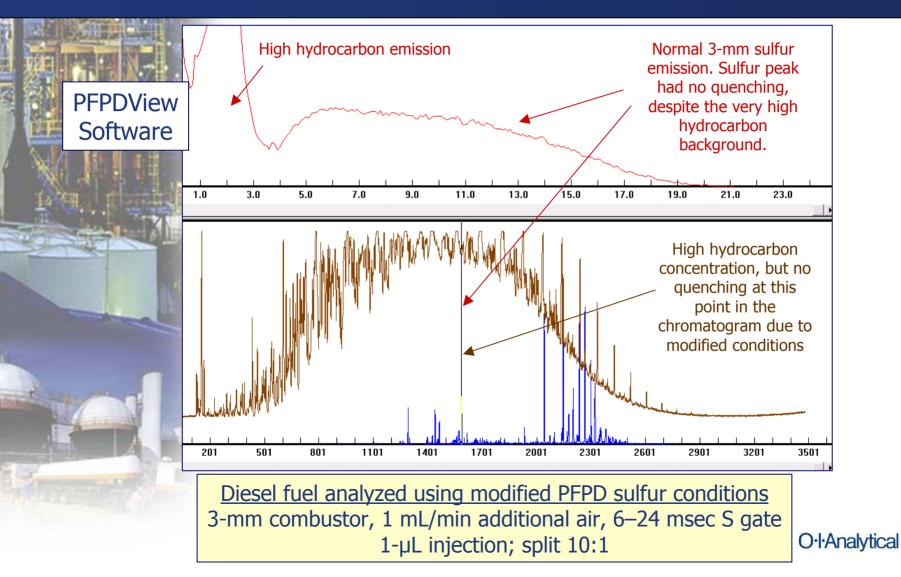
Single-digit ppm total sulfur now possible on the PFPD using the 3-mm combustor, increased "Air 1", and modified S gate



#### Sulfur in Diesel Fuel, Modified Conditions



#### Sulfur in Diesel Fuel, Modified Conditions



## Conclusions

Using the conditions described here, analyzing for low-level sulfur in gasoline and diesel on the PFPD is possible with no quenching

- 1. 3-mm combustor to minimize side reactions
- *2. Increase air in*  $H_2$ */air mix to further minimize any side reactions*
- 3. Gate selection to minimize "gate invasion"
- *4. Slightly more polar, thick film column to separate "critical pairs"*
- 5. 10:1 split ratio to maximize sensitivity
  - Overall 10–20 fold increase in sensitivity



## Acknowledgements





#### A Presentation by OI Analytical

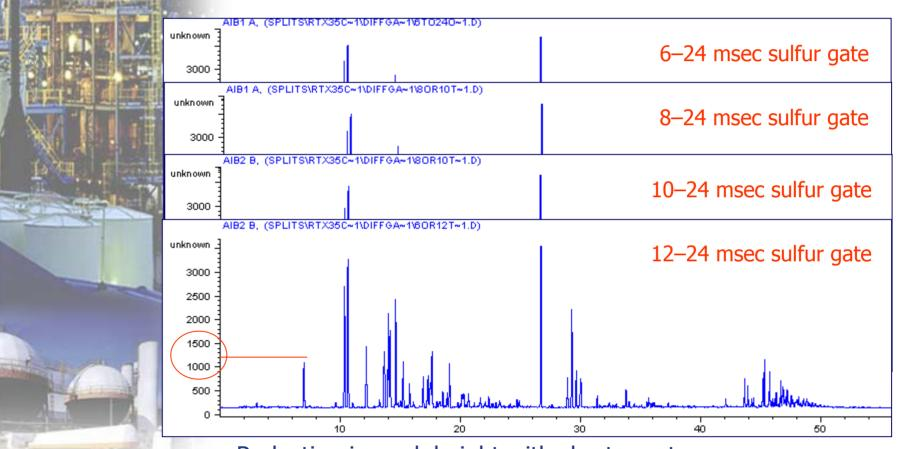


#### Thank you for your attention! Questions?

This presentation can also be viewed at booth 2219, or on our website at <u>www.oico.com</u>



#### **Proper Gate Selection**



Reduction in peak height with shorter gate

• Simultaneous reduction in noise mitigates loss in sensitivity