



# BenchTOF

# High-performance time-of-flight mass spectrometry for gas chromatography













The BenchTOF<sup>™</sup> range of time-of-flight mass spectrometers connect to any GC and offer major sensitivity and productivity advantages for a broad range of GC–MS applications.

Designed from first principles for optimum performance, and complemented by comprehensive and innovative software, BenchTOF instruments equip GC-MS laboratories to meet the demands of increasingly complex applications, and so significantly extend the range of services they offer.



#### **BenchTOF-HD**<sup>™</sup>

Ground-breaking analytical performance enhanced by the exceptional power and productivity of TOF-DS GC-MS software.

#### **BenchTOF-Select**<sup>™</sup>

BenchTOF-Select unites the power of BenchTOF-HD with Select-eV – Markes' revolutionary variable-energy ionisation technology.

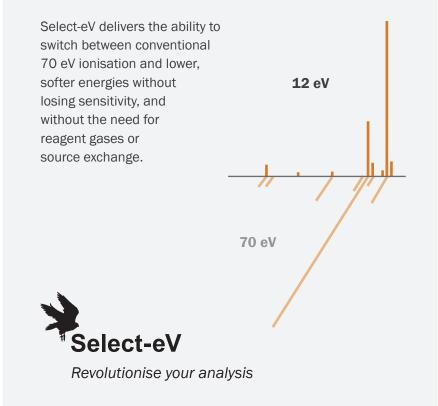
# **High-definition mass spectrometry**

BenchTOF offers a unique and synergistic combination of attributes that deliver a powerful 'high-definition' MS solution for the most challenging GC applications:

- SIM-level sensitivity with full spectral information, delivering outstanding results for trace-level analysis of targets and unknowns.
- **Reference-quality spectra** simplify component identification by enabling reliable searching against large commercial libraries such as NIST.
- Long-term stability of analyte response, and a greatly reduced need for cleaning or maintenance, optimise uptime and productivity.
- **High-speed spectral acquisition** provides information-rich datasets for enhanced data-mining and compatibility with fast GC and GC×GC.
- Sub-unit mass resolution allows selective elimination of interferences, and enhanced detection of trace analytes in complex matrices.

The high-definition analytical performance of BenchTOF is now matched by the elegance and ingenuity of **TOF-DS control software** – including the innovative **ChromCompare module** – and by the option of ground-breaking **Select-eV ion-source technology**.

# Variable-energy ionisation technology



The impressive sensitivity, speed and spectral integrity of BenchTOF has enabled us to address research questions that literally 'escaped' our previous set-up

Dr Carsten Müller School of Biosciences, Cardiff University, UK

## Innovative technology, elegant design

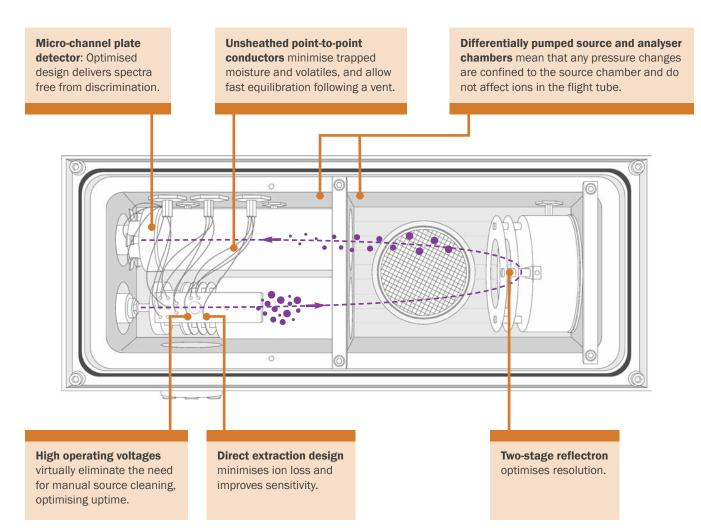
BenchTOF is engineered from first principles, to provide reliable detection and outstanding analytical performance for all major models of GC.

Systems are rugged, requiring minimal intervention for routine applications, but at the same time offering expert users the performance and flexibility required for specialist research work.

A research-grade turbo-pump (three-way, split-flow) allows you to be back up and running within as little as 30 minutes after venting, while the absence of polymers from the vacuum housing minimises organic chemical background noise.

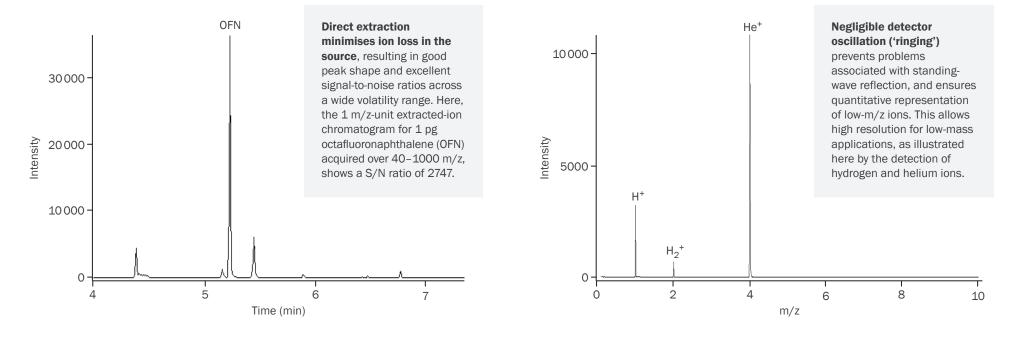
A high-temperature model (with maximum temperatures of 400°C in the source and 450°C in the transfer line) further improves performance for analysis of high-boilers.

#### Designed from first principles for optimum performance



#### **Direct extraction optimises sensitivity**







# **Exceptional sensitivity and spectral quality**

Innovative direct-extraction technology minimises ion loss by ejecting ions straight from the source and into the flight tube. This allows BenchTOF to acquire full-range spectra (1-1500 m/z) with outstanding sensitivity comparable or better than those obtained using a traditional guadrupole MS in selected ion monitoring (SIM) mode.

The reference-quality 70 eV spectra produced by BenchTOF show none of the bias (discrimination) against high (or low) masses exhibited by other TOF designs. This enables automated peak matching against standard commercial libraries, such as NIST and Wiley, or against custom libraries of quadrupole spectra built up over many years.

This powerful combination of sensitivity and spectral quality allows BenchTOF users to confirm the identity of trace target compounds and unknowns in a single analysis, thus optimising laboratory efficiency.

#### Dieldrin **BenchTOF** S/N ratio: 336 4000 345 Intensity 237 39 108 263 2000 Forward match factor 751 Reverse match factor 930 70 0-25.4 25.2 25.6 Time (min) Quadrupole (SIM) 2000 S/N ratio: 155 Intensity 1000

Sensitivity comparison for dieldrin

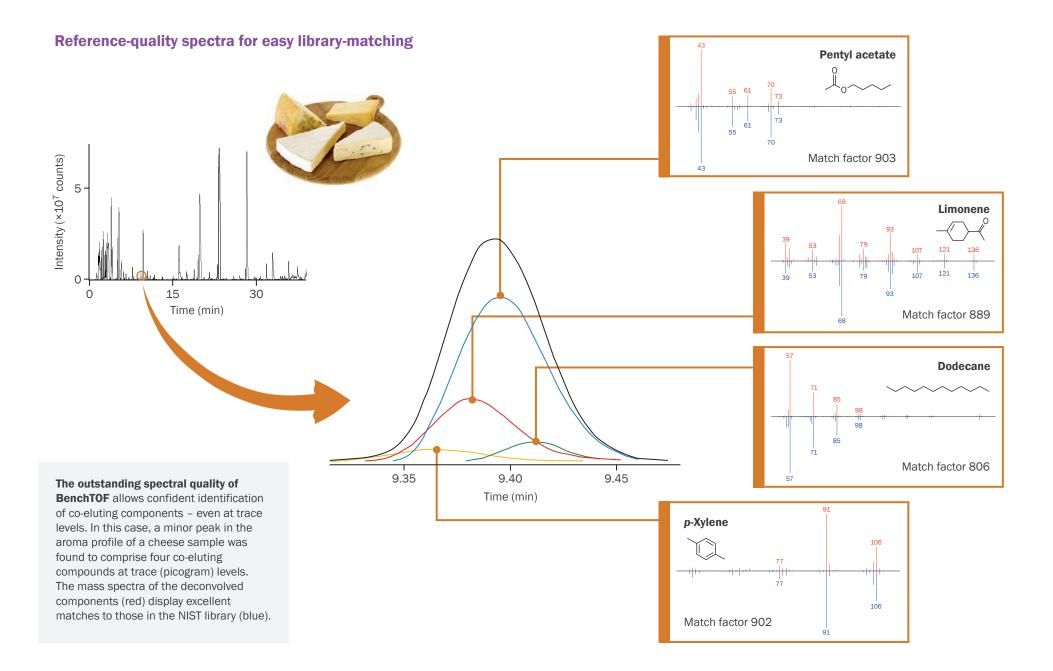
16.5

17.0

Time (min)

17.5

A typical example of the full-spectral sensitivity of BenchTOF, compared with that of a quadrupole operating in SIM mode, evaluated here for the pesticide dieldrin (20 pg on-column). The quality of the spectrum produced by BenchTOF (red) is illustrated by the excellent match factors against the spectrum in the NIST library (blue).

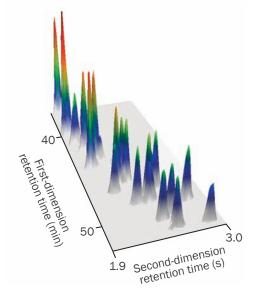


## **Ultimate performance and productivity**

As well as enabling simultaneous analysis of trace target compounds and unknowns, the **high sensitivity** of BenchTOF allows laboratory workflow to be vastly improved. Smaller sample sizes (and more dilute samples) enhance laboratory productivity and reduce turnaround times by simplifying sample preparation and minimising routine maintenance requirements.

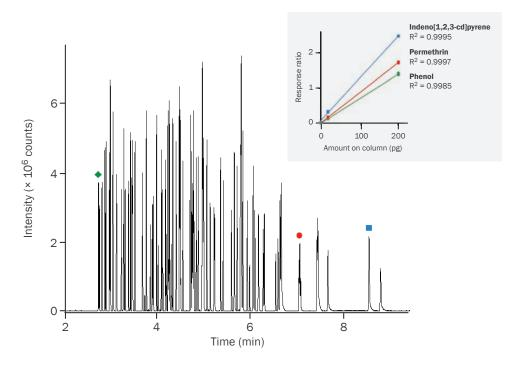
The inherent speed of BenchTOF (10000 full spectra per second) also allows coupling to fast GC and GC×GC – meaning that complex samples can be analysed in minutes rather than hours.

#### The speed of BenchTOF enables GC×GC...



The high spectral acquisition rate of BenchTOF results in excellent peak shape and peak-to-peak resolution for challenging GC×GC analyses, such as this set of dichloroto heptachlorobiphenyls.

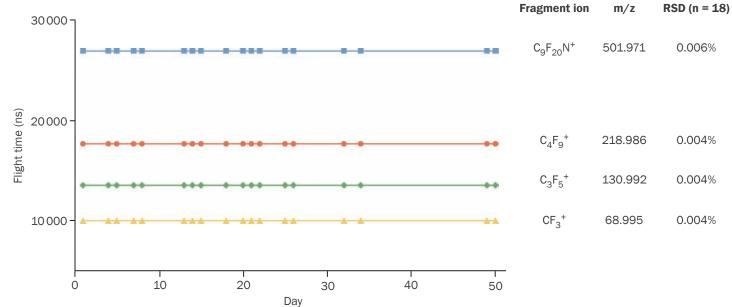
#### ...and fast chromatographic analysis



This 95-component mix of environmental contaminants and pesticides (20 pg on-column) was analysed in less than 10 minutes using BenchTOF. The inset demonstrates that excellent linearity was obtained across the analyte range. The mean signal-to-noise ratio for all 95 compounds in the 20 pg standard was 2252 and in the associated 2 pg standard was 719.

#### Long-term mass stability enhances productivity

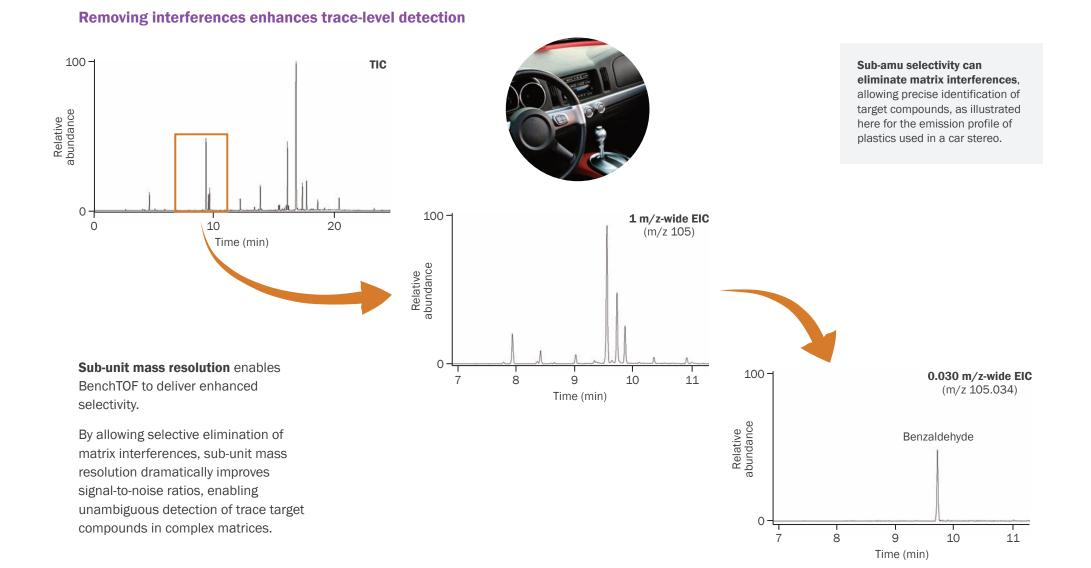
Innovative engineering makes BenchTOF uniquely stable, with an exceptional duty cycle. This means **reliable performance for weeks or even months**, optimising uptime and sample throughput.



**The exceptional stability of ion arrival times** at the BenchTOF detector over a 50-day period is demonstrated here for four fragment ions of PFTBA (perfluorotributylamine).



### **Selectivity and enhanced data confidence**



## **Revolutionise your analysis with Select-eV**<sup>®</sup>

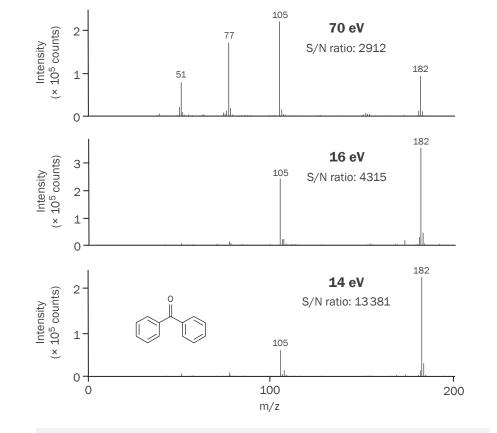
The capability of BenchTOF is further extended by Select-eV – ground-breaking ion-source technology that allows the energy of electron ionisation to be varied without loss of sensitivity.

Electron ionisation energies can be changed on a sliding scale, anywhere from the 70 eV used conventionally down to 10 eV, within a single automated sequence, and without the hassle and expense associated with other soft ionisation techniques.

Select-eV is available as an upgrade for BenchTOF-HD, and is integrated as standard in BenchTOF-Select.

Differentiate your laboratory with Select-eV.

Revolutionary BenchTOF-Select ion source incorporating Select-eV technology.



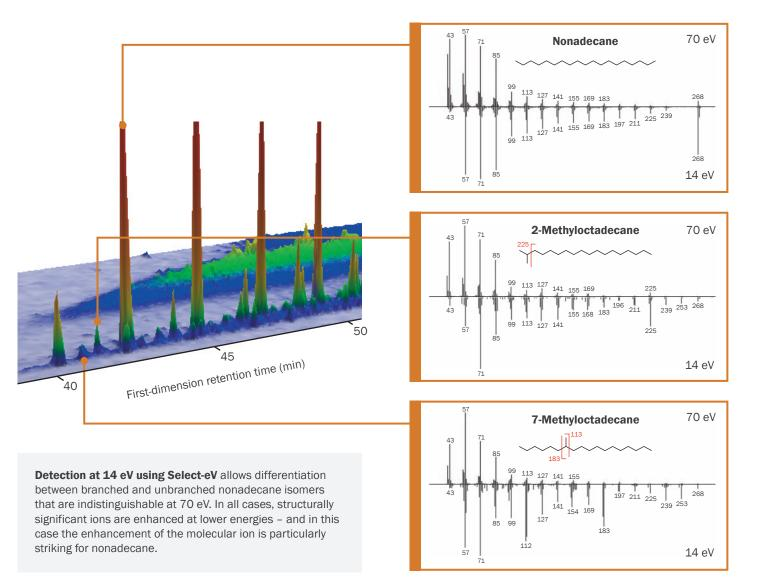
**The ability of Select-eV to enhance the molecular ion** stands out in this set of spectra for benzophenone (MW 182). Note the enhancement of sensitivity at lower ionisation energies, and the ability to optimise intensities of fragment or molecular ions by a slight change in the energy used for soft ionisation.

#### Enhanced molecular ion signal at lower energies

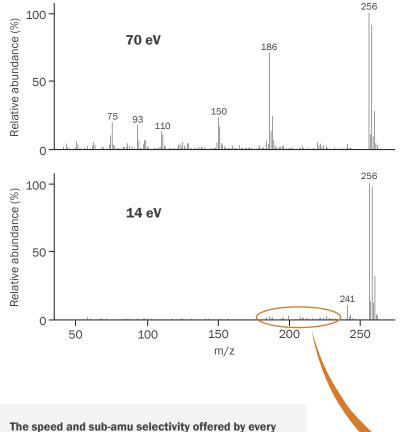
#### An extra dimension of confidence in component identification

Select-eV results in a degree of fragmentation even at the lowest energies, aiding compound identification.

This is particularly useful for challenging forensic and petrochemical applications, which require accurate distinction between similar species such as hydrocarbon isomers.



#### **Enhanced selectivity with Select-eV**



BenchTOF is complemented by the ability of Select-eV to detect and visualise co-eluting components. In this GC×GC analysis of PCB-29, the complexity of the 70 eV spectrum makes it difficult to visualise minor impurities. The reduced fragmentation at 14 eV makes it easy to detect and deconvolve these components.

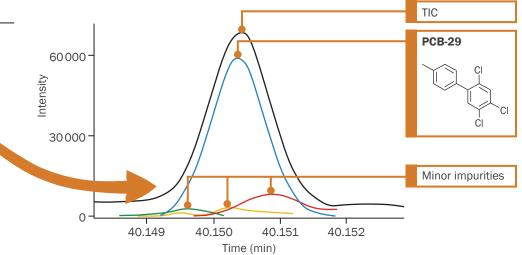
#### **Convenient soft ionisation**

Select-eV is more economical and easier to run than other soft ionisation techniques for GC–MS, because it doesn't demand reagent gases, pressurisation of the ion source, or changes to the hardware setup.



The required ionisation energy is simply selected as part of the GC–MS method, allowing the construction of an automated sequence of runs at different energies.

Another advantage of Select-eV is that spectra are **consistent and repeatable** at any given ionisation energy. This allows searchable libraries of reference spectra to be built up for each ionisation energy of interest, aiding rapid and reliable structural elucidation of the most challenging analytes.



# TOF-DS – Innovative software for BenchTOF

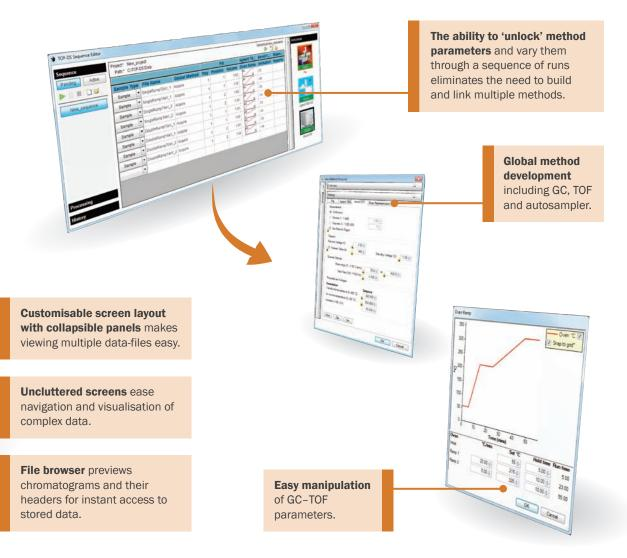
TOF-DS<sup>™</sup> software has been developed to optimise GC–MS productivity and complement the power and flexibility of BenchTOF. In one intuitive package, it offers full system control, combined with comprehensive qualitative and quantitative analysis, plus a suite of innovative productivity enhancements.

The labour-saving functionality of TOF-DS allows the analyst to speed up method development, streamline routine operation and carry out advanced data-mining of complex chromatograms – both post-run and in real-time.

#### **Elegant and dynamic user interface**

# No. No. Preveny Dad Out No. <th

#### Intuitive method development



The sophisticated data-mining capabilities of TOF-DS software perfectly complement the speed and quality of spectra generated by BenchTOF.

Auto-propagating peak tables show identifications based on customisable target libraries or full commercial libraries.

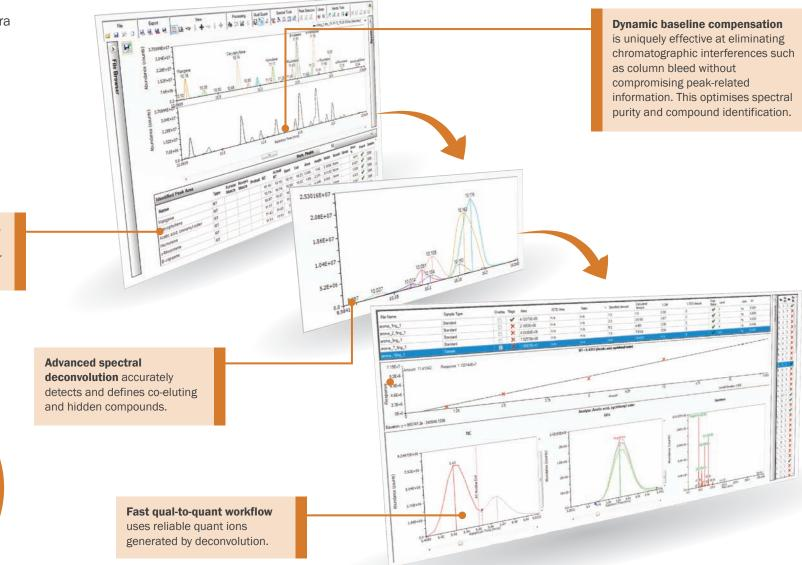
Real-time capability

The advanced data-mining functions of TOF-DS are also available in real-time – aiding on-the-fly method development

and speeding up the review

of urgent samples.

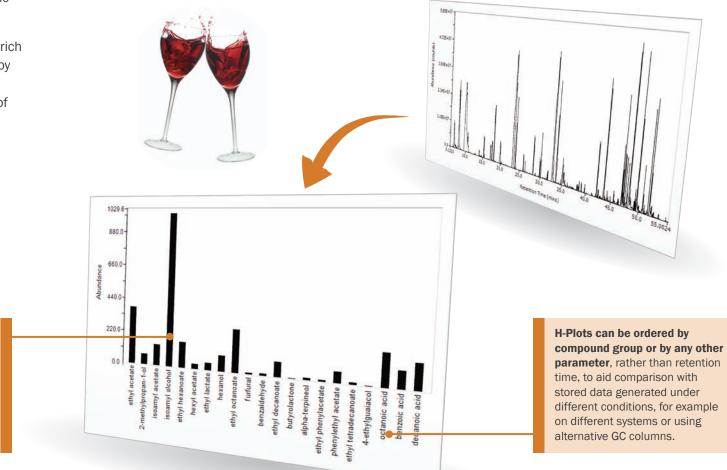




# Sample screening made easy with ChromCompare®

Integral to TOF-DS is ChromCompare – an innovative module that saves time and effort when comparing chromatographic profiles.

ChromCompare distils the information-rich chromatographic data sets generated by BenchTOF into 'H-Plots' that are understandable at a glance. Libraries of H-Plots can then be created to characterise future unknown samples. Rapid and reliable extraction of peak abundance data

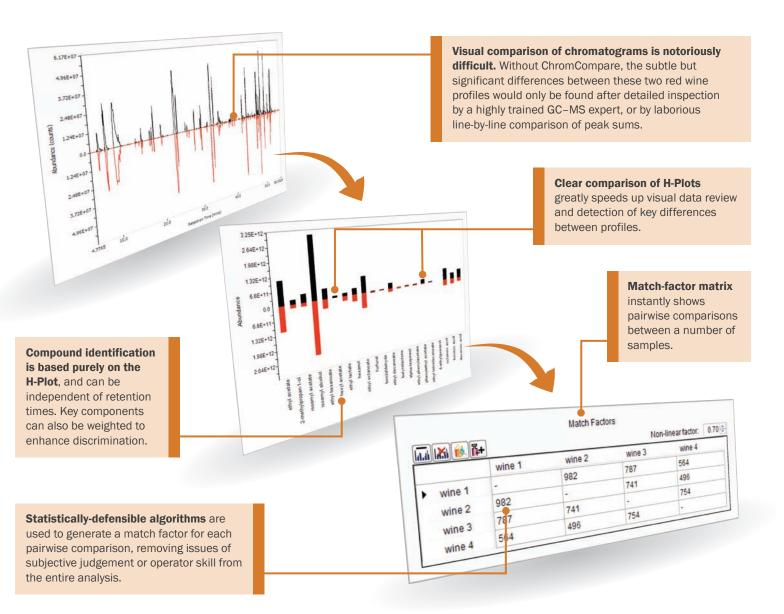


User-selected components that appear in the H-Plot are displayed with bar heights that are proportional to the peak areas, as shown here for a sample of red wine. ChromCompare improves productivity and data confidence, both when comparing GC–MS profiles and when screening large numbers of chromatograms for target compounds.

Fast and accurate screening of thousands of datafiles is further helped by the ability to average and store multiple H-Plots as a single entry – for example, to account for natural variation across a large number of control samples.

In addition, the ability to apply weighting to trace-level components known to have a disproportionate impact on product quality is of particular value for aroma and fragrance profiling.

#### Simple and objective comparative analysis



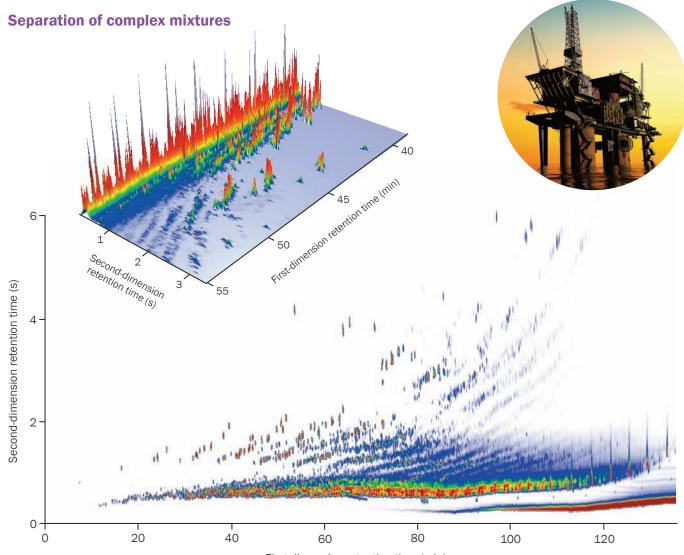
## **Outstanding analytical power for demanding applications**

BenchTOF is fundamentally versatile, offering an unbeatable combination of innovative hardware and intelligent software design to streamline and enhance the capability and throughput of your GC–MS laboratory.

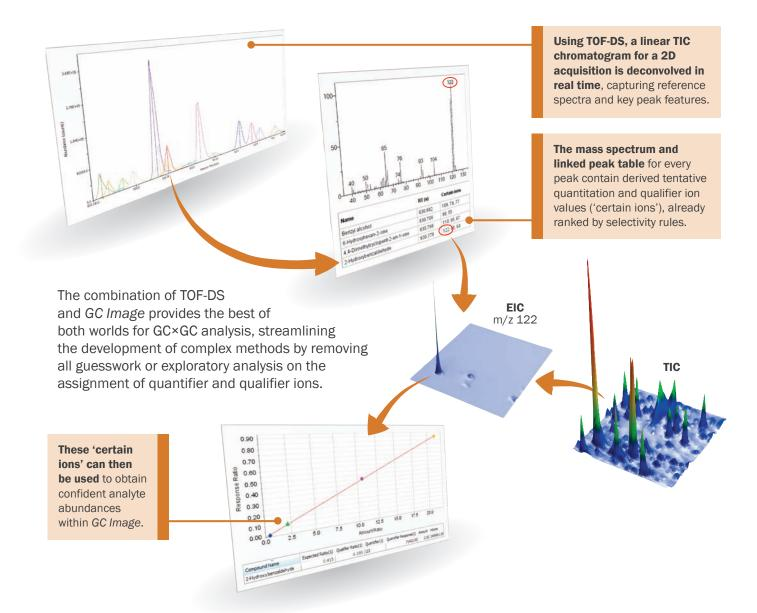
In particular, BenchTOF is compatible with the latest advances in two-dimensional chromatography, including thermally- and flowmodulated technology.

#### The separating power of $\textbf{GC}{\times}\textbf{GC},$

combined with the speed, sensitivity and spectral excellence of BenchTOF, allows the detection and identification of the most challenging compounds in the most complex matrices, as illustrated here for diesel. The structured ordering and excellent peak shape allow identification of all chemical classes in a single run.



First-dimension retention time (min)



#### **TOF-DS:** High-productivity workflow for quantitative GC×GC–TOF MS

#### **Markes International**

Leaders in instrumentation for trace organic analysis

BenchTOF-HD and BenchTOF-Select are examples of exceptional instrumentation developed by Markes International.

With centres in the UK, US and Germany, Markes manufactures a range of innovative and laboursaving instruments for extraction, pre-concentration and analysis of trace organic chemicals. These include the world's leading brand of thermal desorption systems, BenchTOF technology, and a range of complementary software platforms for optimising GC–MS data analysis.



Malítica

Chromatography & Spectrometry

#### Distribuido en España por:

Ingenieria Analitica, S.L. T: +34 902 45 6677 F: +34 902 46 6677 E: inf@ingenieria-analitica.com www.ingenieria-analitica.com

#### **Markes International Ltd**

Gwaun Elai Medi-Science Campus Llantrisant RCT, CF72 8XL UK T: +44 (0)1443 230935 F: +44 (0)1443 231531 E: enquiries@markes.com W: www.markes.com

#### **Markes International, Inc.**

11126-D Kenwood Road Cincinnati Ohio 45242 USA T: 866-483-5684 (toll-free) F: 513-745-0741 E: enquiries@markes.com W: www.markes.com

#### **Markes International GmbH**

Schleussnerstrasse 42 D-63263 Neu-Isenburg Frankfurt Germany

T: +49 (0)6102 8825569
F: +49 (0)6102 8825583
E: enquiries@markes.com
W: www.markes.com

