Agilent HPLC System Firmware Bulletin

Firmware Set A/B.06.10

1100/1200/1120 LC System 1220 Infinity LC 1260 Infinity LC System 1260 Infinity SFC System 1290 Infinity LC System

B.02.05-09 G4208A Instant Pilot





Agilent Technologies

Notices

© Agilent Technologies, Inc. 2006 -2014

No part of this manual may be reproduced in any form or by any means (including electronic storage and retrieval or translation into a foreign language) without prior agreement and written consent from Agilent Technologies, Inc. as governed by United States and international copyright laws.

Manual Part Number

PDF ONLY

Edition

Edition 04/29/2014

Printed in Germany

Agilent Technologies Hewlett-Packard-Strasse 8 76337 Waldbronn

Revision

This technical note is valid for the Agilent HPLC System Firmware Bulletin Firmware.

Warranty

The material contained in this document is provided "as is," and is subject to being changed, without notice, in future editions. Further, to the maximum extent permitted by applicable law, Agilent disclaims all warranties, either express or implied, with regard to this manual and any information contained herein, including but not limited to the implied warranties of merchantability and fitness for a particular purpose. Agilent shall not be liable for errors or for incidental or consequential damages in connection with the furnishing, use, or performance of this document or of any information contained herein. Should Agilent and the user have a separate written agreement with warranty terms covering the material in this document that conflict with these terms, the warranty terms in the separate agreement shall control.

Technology Licenses

The hardware and/or software described in this document are furnished under a license and may be used or copied only in accordance with the terms of such license.

Restricted Rights Legend

Software and technical data rights granted to federal government customers include only those rights customarily provided to end user Customers of Software. Agilent provides this customary commercial license in Software and technical data pursuant to FAR 12.211 (Technical Data) and FAR 12.212 (Computer Software) and, for Department of Defense purchases, DFARS 252.227-7015 (Technical Data - Commercial Items) and DFARS 227.7202-3 (Rights in Commercial Computer Software or Computer Software Documentation). If a federal government or other public sector Customer has a need for rights not conveyed under these terms, it must negotiate with Agilent to establish acceptable terms in a written agreement executed by all relevant parties.

About this Document

This document provides the firmware changes in set 6.50 used for the following LC Systems

- 1220 Infinity LC LC
- 1260 Infinity LC Systems
- 1290 Infinity LC Systems
- 1200 Series LC
- 1120 Compact LC
- 1100 Series LC

For information about other firmware sets refer to the Firmware Bulletin provided with the set.

Where To Get Latest Information

Visit the Agilent web

http://www.chem.agilent.com/scripts/cag_firmware.asp?nmod= LC

for

- Latest updates
- Firmware Sets / Firmware Bulletin
- Emulation information
- Firmware Update tools and
- Instructions

Document History

The table below lists all changes that have been made to this document.

Table 1	Document History
---------	------------------

Date	Description	Author
29-Apr-2014	 Update on Compatibility Section "Agilent LC Firmware Set Interoperability and Support Statement", 6 (added) "Notes for Agilent LC instruments controlled by non-Agilent Chromatography Data Systems (CDS)", 7 (added) "Examples", 8 (modified) 	W. Albrecht
06-Mar-2014	Rework of document (no change on firmware change information) • "About this Document", 3 (updated) • New chapter added "Compatibility Information", 5 • "Compatibility Information", 6 (added) • "OQ/PV - Validation Information", 9 (added)	W. Albrecht
26-Feb-2014	Updated information in sections "Revision Numbering", 20 	W. Albrecht
19-Feb-2014	Added information on new firmware. For details see • "DAD / MWD (G1315C, G1365C, G1315D, G1365D) - B.06.26[030]" , 49	W. Albrecht
31-May-2012	Added information on new firmware. For details see • "DAD / MWD (G1315C, G1365C, G1315D, G1365D) - B.06.25 [030]" , 50 • "G4212A Infinity DAD B.06.26 [030]" , 79	W. Albrecht
31-May-2012	Merge of several documents into a single document combining 1100/1200, 1120 and 1290 Infinty LC	W. Albrecht



Compatibility Information

Compatibility Information 6

Agilent LC Firmware Set Interoperability and Support Statement 6 Notes for Agilent LC instruments controlled by non-Agilent Chromatography Data Systems (CDS) 7 Examples 8 OQ/PV - Validation Information 9

This chapter provides information about compatibility.



Compatibility Information

The information is related to firmware described in this firmware set.

NOTE This set includes just the latest firmware of each module. It's fully compatible with your CDS that supports this firmware set.

Agilent LC Firmware Set Interoperability and Support Statement

- Agilent releases LC firmware updates as so-called "firmware sets".
- All Agilent LC instrument firmware sets have been designed and tested to be truly and strictly backward compatible to the installed software base (CDS).
- The module firmware contained in each set is fully compatible and interoperable with all other module firmware of the same set.
- Agilent recommends using always the latest module firmware revision of a firmware set in order to avoid interoperability issues.
- Generally, Agilent recommends keeping the LC instrument firmware always current.
- Do not mix firmware revisions between different sets. Agilent does not guarantee mixed firmware revisions from older or newer sets.
- If you have to document the firmware revision (for validation reasons) please use the term "Revision XXX or later" or "Firmware from Set XX or later". This might help on discussions in case of required updates due to malfunctions that have been corrected in later releases.

Notes for Agilent LC instruments controlled by non-Agilent Chromatography Data Systems (CDS)

- The 3rd-party CDS software vendor is responsible for compatibility testing with the respective CDS revision.
- The 3rd-party CDS software vendor defines the minimum firmware revision required for CDS compatibility.
- The 3rd-party CDS release notes issued by the respective CDS vendor may use different terminology for the firmware requirements such as "tested firmware", "supported firmware", "firmware requirements", "minimum tested firmware", etc.
- An Agilent LC instrument running a current firmware set is fully supported as long as it meets or exceeds the minimum firmware requirements specified by the 3rd-party CDS software vendor and meets Agilent's firmware set/firmware interoperability requirements.

2 Compatibility Information Compatibility Information

Examples

NOTE If a new feature has been added in a newer revision, an appropriate CDS revision that supports the new feature might be required. Otherwise it is just not visible/used.

This means

- A later revision than the initial firmware in this set is fully backward compatible and does not require re-validation of the system, unless it is mentioned under the specific change information, see "Agilent LC Firmware Set Interoperability and Support Statement" on page 6 and "OQ/PV Validation Information" on page 9.
- A CDS tested with the initial revision will also work with the later revisions. This is normally also true for non-Agilent control software (3rd party CDS), see "Notes for Agilent LC instruments controlled by non-Agilent Chromatography Data Systems (CDS)" on page 7.
- Use firmware from a single set only.
- Use the latest firmware revision if possible.
- Upgrade all modules to latest revision when
 - a (new) module is added to the system or
 - · receives a new main board or
 - a module is updated due to solving a problem.
- References in validation documents should not be done to specific revisions. Use (if possible) the term "Set X.XX or later".
- **NOTE** Do not mix firmware revisions from this set with older or newer sets. This firmware is not tested across set borders.

This means

• Use of firmware from different sets may cause unpredictable problems.

This means

- Adding a new 1260/1290 module to an existing 1100 system will not show the new module in the CDS.
- Depending on the interfacing either only the old or new or no module(s) are shown in the CDS.
- You have to upgrade either the old module(s) to new firmware or downgrade the new module to old firmware (while the other side is disconnected via CAN).

OQ/PV - Validation Information

If a firmware upgrade has been performed, normally no revalidation of the module/system is required. This is stated in the module specific change information for each revision, see example below.

Date Introduced	
General	
Bugfix	•
New Features	•
00/PV Recommendation	No repeat OQ/PV tests are recommended after update

Table 2Module XXX A.0X.XX

2 Compatibility Information

Compatibility Information



1100/1200 Change Information

Document History 12 Version Information 15 Revision Numbering 20 Actual Firmware Revisions 22 Compatibility Matrices 28 Firmware Changes 31 Resident Firmware 31 CORE Changes 32 Pumps 36 Autosamplers 41 Detectors 46 Other Modules 57 Local Controllers 64

This chapter provides the details of the various firmware revisions for the Agilent 1100/1200 System..



1 1100/1200 Change Information Document History

Document History

The table below lists all changes that have been made to this document.

Table 3Document History

Date	Description	Author
	•	
19-Oct-2011	 Added informartin on Firmware "1260 Infinity Pumps (G5611A) A.06.10 [040]" on page 36 "1260 Infinity Pumps (G1311C) A.06.10 [040]" on page 36 "DAD / MWD (G1315C, G1365C, G1315D, G1365D) - B.06.25 [020]" on page 50 Removed section "Additional Information" since it is part of the Firmware Update Guide documentation. 	W. Albrecht
19-Oct-2011	All information on firmware A.06.3x/B.06.3x is no longer valid in this set and has been removed. The firmware A.06.3x/B.06.3x belongs to the 1200 Infinity System and should be used from firmware set A.06.32/B.06.32.	W. Albrecht
02-Dec-2010	Added new firmware with emulation capabilities or due new hardware support for 1260 Infinity LC Modules. • "1260 Infinity Pumps" on page 36	W. Albrecht
	See information "Emulation/Special Firmware" on page 30.	

NOTE Do not mix firmware revisions from this set (A.06.10/B.06.10 and above) with earlier revisions. This firmware is not tested across set borders.

Table 3 Document History

Date	Description	Author
01-Sep-2010	Added new firmware with emulation capabilities or due new hardware support for 1260 Infinity LC Modules. • "1260 Infinity Pumps (G1310B, G1311B/C)" on page 37 • "1260 Infinity Binary Pump (G1312B)" on page 38 • "1260 Infinity Micro Pump (G1376A)" on page 39 • "1260 Infinity Nano Pump (G2226A)" on page 40 • "1260 Infinity Autosampler (G1367E)" on page 41 • "1260 Infinity Variable Wavelength Detector (G1314F)" on page 46 • "1260 Infinity Fluorescence Detector (G1321B)" on page 54	W. Albrecht
	See information "Emulation/Special Firmware" on page 30.	
13-Apr-2010	 Release of new firmware for "DAD / MWD (G1315C, G1365C, G1315D, G1365D) - B.06.25" on page 51, "Thermostatted Column Compartment TCC SL+ (G1316C) (A.06.15)" on page 58 	W. Albrecht
25-Jan-2010	Updated Compatibility Information in sections • "Instant Pilot (G4208A) B.02.09" on page 64 • "Instant Pilot (G4208A) B.02.08" on page 65 • "Instant Pilot (G4208A) B.02.07" on page 66,	W. Albrecht
17-Dec-2009	Release of new firmware for "Thermostatted Column Compartment TCC SL+ (G1316C) (A.06.17)" on page 57 	W. Albrecht
29-Oct-2009	Release of new firmware for "Thermostatted Column Compartment TCC SL+ (G1316C) (A.06.16)" on page 58 	W. Albrecht
13-Oct-2009	Updated sections • "DAD / MWD (G1315C, G1365C, G1315D, G1365D) - B.06.25" on page 51, • "Variable Wavelength Detector VWD (G1314D/E) - B.06.25" on page 46, • "High Performance Autosamplers (G1367A/B/C/D, G1377A, G2258A)" on page 42 • "Thermostatted Column Compartment TCC SL+ (G1316C) (A.06.15)" on page 58, • "Instant Pilot (G4208A) B.02.09" on page 64, Added build numbers of new firmware	W. Albrecht
18-Sep-2009	 Release of new firmware for Core firmware for "Modules with On-Board LAN (Nucleus) B.06.25" on page 32 "DAD / MWD (G1315C, G1365C, G1315D, G1365D) - B.06.25" on page 51, "Variable Wavelength Detector VWD (G1314D/E) - B.06.25" on page 46, "High Performance Autosamplers (G1367A/B/C/D, G1377A, G2258A)" on page 42 "Thermostatted Column Compartment TCC SL+ (G1316C) (A.06.15)" on page 58, "Instant Pilot (G4208A) B.02.09" on page 64, 	W. Albrecht

1 1100/1200 Change Information

Document History

Table 3Document History

Date	Description	Author
14-Aug-2009	 Release of new firmware for Core firmware for "Modules with On-Board LAN (Nucleus) B.06.23" on page 32 "DAD / MWD (G1315C, G1365C, G1315D, G1365D) - B.06.23" on page 51, "Variable Wavelength Detector VWD (G1314D/E) - B.06.23" on page 47, "Thermostatted Column Compartment TCC SL+ (G1316C) (A.06.14)" on page 59, "Instant Pilot (G4208A) B.02.08" on page 65 (1290 Release) 	W. Albrecht
20-Apr-2009	Release of "Variable Wavelength Detector VWD (G1314A/B/C)" on page 48	W. Albrecht
30-Jan-2009	Release of "Variable Wavelength Detector VWD (G1314D/E) - $B.06.21$ " on page 47 Release of "DAD / MWD (G1315C, G1365C, G1315D, G1365D) - $B.06.14$ " on page 52.	W. Albrecht
12-Dec-2008	Added initial B.06.20 for "Variable Wavelength Detector VWD (G1314D/E) - B.06.20" on page 48 Release of A.06.11 "Fluorescence Detector FLD (G1321A)" on page 55. Added initial A.06.10 "Thermostatted Column Compartment TCC / TCC SL (G1316A/G1316B)" on page 60.	W. Albrecht
13-Oct-2008	Added information to A.06.1x for "High Performance Autosamplers (G1367D)" on page 44 - Backward Compatibility Release (acting as G1367C)	W. Albrecht
26-Aug-2008	Release A,06.11 for "1260 Infinity Micro Pump (G1376A)" on page 39 and "Nano Pump (G2226A)" on page 40 and "Chip Cube (G4240A)" on page 63	W. Albrecht
31-Jul-2008	Release of "Instant Pilot (G4208A) B.02.07" on page 66	W. Albrecht
30-Jun-2008	Release of revision B.06.12 for "High Performance Autosamplers (G1367A/B/C/D, G1377A, G2258A)" on page 43	W. Albrecht
28-Feb-2008	Release of "DAD / MWD (G1315C, G1365C, G1315D, G1365D) - B.06.13" on page 52	W. Albrecht
12-Nov-2007	Release of revision B.06.11 for "High Performance Autosamplers (G1367A/B/C/D, G1377A, G2258A)" on page 43 and "DAD / MWD (G1315C, G1365C, G1315D, G1365D) - B.06.11" on page 53	W. Albrecht
17-Aug-2007	Release of "Instant Pilot (G4208A) B.02.06" on page 67	W. Albrecht
01-Aug-2007	Initial realease of A.06.10/B.06.10 for all 1100/1200 modules	W. Albrecht

Version Information

Released	February 2014
Туре	 Release B.06.26 for Agilent 1200 modules (G1315C/D DAD and G1365C/D MWD)
Main firmware revision	YYYY_B626_x (where x is the build number), refer to the module
Resident firmware revision	 res_B06.23_x for above modules
Compatibility issues	See also Table 11 on page 18.B.06.26 belong sto the same firmware set.

Table 4Version Information (B.06.26)

Table 5Version Information (B.06.25)

Released	September, 2009, , September 2011
Туре	 Release B.06.25 for Agilent 1200 modules (G1314D VWD, G1314E VWD SL+, 1315C/D DAD and G1365C/D MWD)
Main firmware revision	YYYY_B625_x (where x is the build number), refer to the module
Resident firmware revision	res_B06.23_x for above modules
Compatibility issues	See also Table 11 on page 18.B.06.25 belongs to the same firmware set.

1 1100/1200 Change Information

Version Information

Table 6Version Information (B.06.23)

Released	August, 2009
Туре	 Release B.06.23 for Agilent 1200 modules (G1314D VWD, G1314E VWD SL+, 1315C/D DAD and G1365C/D MWD)
Main firmware revision	YYYY_B623_x (where x is the build number), refer to the module
Resident firmware revision	 res_B06.20_x for above modules
Compatibility issues	See also Table 11 on page 18.B.06.23 belongs to the same firmware set.

Table 7Version Information (B.06.20)

Released	August, 2008
Туре	• Release B.06.20 for Agilent 1200 modules (G1314D VWD and G1314E VWD SL+)
Main firmware revision	YYYY_B620_x (where x is the build number), refer to the module
Resident firmware revision	 res_B06.20_x for above modules
Compatibility issues	See also Table 11 on page 18.B.06.20 belongs to the same firmware set.

Table 8Version Information (A.06.16)

Released	September, 2009
Туре	 Release A.06.16 for Agilent 1100/1200 modules (G1367A/B/C/D, G1377A, G2258A)
Main firmware revision	YYYY_A614_x (where x is the build number), refer to the module
Resident firmware revision	 res_A06.10_x for all modules
Compatibility issues	See also Table 11 on page 18.A.06.16 belongs to the same firmware set.

Released	June 30, 2008
Туре	 Release A.06.12 for Agilent 1100/1200 modules (G1367A/B/C/D, G1377A, G2258A)
Main firmware revision	YYYY_A612_x (where x is the build number), refer to the module
Resident firmware revision	 res_A06.10_x for all modules
Compatibility issues	See also Table 11 on page 18.A.06.12 belongs to the same firmware set.

Table 9Version Information (A.06.12)

Table 10Version Information (A.06.11/B.06.11)

Released	Nov 5, 2007
	Aug 26, 2008
Туре	• Release A.06.11 for Agilent 1100/1200 modules (G1367A/B/C, G1377A, G2258A)
	 Release B.06.11 for all Agilent 1100/1200 modules (G1315C/D and G1365C/D)
	 Release B.06.11 for all Agilent 1100/1200 modules (G1376A, G2226A and G4240A)
Main firmware revision	YYYY_A611_x (where x is the build number), refer to the module
	YYYY_B611_x for G1315C/D DAD and G1365C/D MWD
Resident firmware revision	 res_A06.10_x for all modules
	 res_B0610_x for G1315C/D and G1365C/D
Compatibility issues	See also Table 11 on page 18.
	 A.06.11 and B.06.11 belong to the same firmware set.

Version Information

Table 11Version Information (A.06.10/B.06.10)

Released	July 31, 2007				
Туре	 Release A.06.10 and B.06.10 for all Agilent 1100/1200 modules Release B.06.10 for all Agilent 1100/1200 modules (G1315C/D and G1365C/D) 				
Main firmware revision	YYYY_A610_x (where x is the build number), refer to the module YYYY_B610_x for G1315C DAD SL and G1365C MWD SL 4208A_B205_x for G4208A Instant Pilot				
Resident firmware revision	 res_A06.10_x for all modules res_B0610_x for G1315C/D and G1365C/D res_4208A_B205_x for G4208A Instant Pilot 				
Compatibility issues	 See also "Compatibility Matrices" on page 28. Firmware A.06.10 and B.06.10 is NOT compatible with ALL previous revisions (A.06.01/06, B.01.01/06, A.05.xx and below)! NO mixed systems are allowed. Firmware A.06.10 and B.06.10 is released and tested with the Agilent ChemStation B.03.01 SR1 Instant Pilot B.02.05 The following interface should also work with (except for new modules) ChemStation B.01.03 SR1 ChemStation B.01.03 SR1 ChemStation B.01.03 SR1 Control Module G1323B (some newer modules only with basic features) Firmware A.06.10 and B.06.10 runs also on Agilent ChemStations B.01.03 and A.10.02 (except for the new features). Control Module G1323B with firmware B.03.22 is not compatible with A.06.xx. Firmware A.05.xx is not compatible with A.06.xx. 				

When is an upgrade required	 if an existing system (with A.05.xx/A.06.0x) gets new 1200 modules integrated. if a modules requires an upgrade to remove a malfunction or adds a specific feature (see module specific). an existing 1100/1200 module should be added into a system that has already A.06.1x/B.06.1x.
Important Upgrade information	 Ugrade from A.05.xx of modules must be made prior to be connected to 1100/1200 modules with A.06.xx or B.01.xx/B.06.xx (G1315C/D and G1365C/D). Use the new LAN/RS-232 Firmware Update Tool 2.4 or above for upgrades/downgrades. It takes care for the correct update sequence, especially when CAN slaves are used, and allows the "1100 emulation mode"). Read the new update documentation that comes with the Firmware Update Tools. carefully before you update the firmware. The Firmware Update Tools and the firmware can be downloaded from http://www.chem.agilent.com/_layouts/agilent/downloadFirmware.aspx?whid= 69761

Table 11Version Information (A.06.10/B.06.10)

1 1100/1200 Change Information Revision Numbering

Revision Numbering

Following rules on firmware revision numbering will be implemented with firmware A.06.1x / B.06.1x and above:

- For significant firmware interface changes (all modules) the revision will change from A.06.xx to A.07.1x or B.06.xx to B.07.1x.
- For major releases (all modules) the revision will change from A.06.1x to A.06.3x or B.06.1x to B.06.3x (set).
- For minor releases (just single modules) the revision will change from A.06.11 to A.06.12 or B.06.11 to B.06.12.
- **NOTE** The different hardware platforms (e.g. G1315A/B DAD versus G1315C/D DAD) is related to a major change in the electronic main board (hardware and processor) and resulted into the change to the "B" firmware revisions.

The move from B.01.xx to B.06.xx will move both platforms to the same revision numbering. Then A and B revisions are compatible within a set.

This nomenclature expresses that all minor revisions within a set (A.06.10 to A.06.29 or B.06.10 to B.06.29) are backward compatible to the initial A.06.10/B.06.10.

Different sets (A.06.1x vs. A.06.3x or B.06.1x vs. B.06.3x) may not be tested together and must not be mixed. Only those revisions mentioned in this document are tested in this set.

This arrangement has been communicated to our 3rd-party software providers.

3rd-party software providers normally test with the initial revision of a set. Later revisions are accepted and should work as well (Agilent assures the backward compatibility).

Latest firmware information can be found from the Agilent web http://www.chem.agilent.com/_layouts/agilent/downloadFirmware.aspx?whid =69761 The above arrangement will be more clear than the already used revision numbering scheme done within sets:

- A.05.01/A.05.03
- A.05.04/A.05.05
- A.05.06/A.05.07
- A.05.06/A.05.09/A.05.10 (some modules remained on A.05.06)
- A.05.11/A.05.12
- A.06.01 and B.01.01 (use set A.06.02/B.01.02 instead)
- A.06.02/A.06.0x and B.01.02/B.01.0x
- A.06.10/A.06.1x/2x and B.06.10/B.06.1x/B.06.2x

1 1100/1200 Change Information Actual Firmware Revisions

Actual Firmware Revisions

Table 12 Actual Firmware Revisions

Туре	Module	Product#	Revision	Build	Filename (.DLB)
Pumps	Isocratic Pump Standard Pumps (G1310A, G1311A, G1312A)	G1310A	A.06.10	005	1310A_A610_005
	1260 Infinity Isocratic Pump (G1310B)	G1310B	A.06.10	020	1310B_A610_020
	Quaternary Pump	G1311A	A.06.10	005	1311A_A610_005
	1260 Infinity Quaternary Pump (G1311B)	G1311B	A.06.10	020	1311B_A610_020
	1260 Infinity Quaternary Pump (G1311C)	G1311C	A.06.10	040	1311C_A610_040
	1260 Infinity Quaternary Pump (G1311C)	G1311C	A.06.10	030	1311C_A610_030
	1260 Infinity Quaternary Pump (G1311C)	G1311C	A.06.10	020	1311C_A610_020
	1260 Infinity Quaternary Pump Bio (G5611A)	G5611A	A.06.10	040	5611A_A610_040
	Binary Pump	G1312A	A.06.10	005	1312A_A610_005
	1260 Infinity Binary Pump (G1312B)	G1312B	A.06.10	020	1312B_A610_020
	Binary Pump SL (G1312B)	G1312B	A.06.10	005	1312B_A610_005
	1260 Infinity Binary Pump (G1312C)	G1312C	A.06.10	020	1312C_A610_020
	1260 Infinity Micro Pump (G1376A)	G1376A	A.06.11	020	1376A_A611_020
	Micro Pump (G1376A)	G1376A	A.06.11	005	1376A_A611_005
	Micro Pump (G1376A)	G1376A	A.06.10	005	1376A_A610_005
	Prep Pump (G1361A) (isocratic high flow)	G1361A	A.06.10	004	1361A_A610_004
	1260 Infinity Nano Pump (G2226A)	G2226A	A.06.11	020	2226A_A611_020
	Nano Pump (G2226A)	G2226A	A.06.11	005	2226A_A611_005
	Nano Pump (G2226A)	G2226A	A.06.10	005	2226A_A610_005
Samplers	Autosampler (ALS) Autosamplers (G1313A, G1329A/B, G1389A,	G1313A	A.06.10	006	1313A_A610_006

G2260A)

Туре	Module	Product#	Revision	Build	Filename (.DLB)
	Thermostatted ALS	G1329A	A.06.10	006	1329A_A610_006
	Thermostatted ALS SL	G1329B	A.06.10	006	1329B_A610_006
	Thermostatted Micro ALS	G1389A	A.06.10	006	1389A_A610_006
	Thermostatted High Flow ALS	G2260A	A.06.10	006	2260A_A610_006
	1260 Infinity Autosampler (G1367E)	G1367E	A.06.16	001	1367E_A616_001
	Well Plate Autosampler (WALS) High Performance Autosamplers (G1367A/B/C/D, G1377A, G2258A)	G1367A G1367B G1367C G1367D	A.06.16	001	1367A_A616_001 1367B_A616_001 1367C_A616_001 1367D_A616_001
	Well Plate Autosampler (WALS) High Performance Autosamplers (G1367A/B/C/D, G1377A, G2258A)	G1367A G1367B G1367C G1367D	A.06.12	003	1367A_A612_003 1367B_A612_003 1367C_A612_003 1367D_A612_003
	Well Plate Autosampler (WALS) High Performance Autosamplers (G1367A/B/C/D, G1377A, G2258A)	G1367A G1367B G1367C	A.06.11	001	1367A_A611_001 1367B_A611_001 1367C_A611_001
	Well Plate Autosampler (WALS) High Performance Autosamplers (G1367A/B/C/D, G1377A, G2258A)	G1367A G1367B G1367C	A.06.10	006	1367A_A610_006 1367B_A610_006 1367C_A610_006
	Well Plate Autosampler (WALS) Backward Compatibility Release (acting as G1367C)	G1367D	A.06.10	020	1367D_A610_020
	Micro Well Plate Autosampler	G1377A	A.06.16	001	1377A_A616_001
	Micro Well Plate Autosampler	G1377A	A.06.12	003	1377A_A612_003
	Micro Well Plate Autosampler	G1377A	A.06.11	001	1377A_A611_001
	Micro Well Plate Autosampler	G1377A	A.06.10	006	1377A_A610_006
	Dual Loop Well Plate Autosampler	G2258A	A.06.16	001	2258A_A616_001
	Dual Loop Well Plate Autosampler	G2258A	A.06.12	003	2258A_A612_003
	Dual Loop Well Plate Autosampler	G2258A	A.06.11	001	2258A_A611_001
	Dual Loop Well Plate Autosampler	G2258A	A.06.10	006	2258A_A610_006

1 1100/1200 Change Information

Actual Firmware Revisions

Туре	Module	Product#	Revision	Build	Filename (.DLB)
	Fraction Collector (G1364A/B/C/D)	G1364A/D	A.06.10	006	1364A-D_A610_006
Detectors	1260 Infinity Variable Wavelength Detector (G1314F)	G1314F	B.06.25	003	1314F_B625_003
	Variable Wavelength Detector VWD (G1314D/E)	G1314E G1314D	B.06.25	003	1314E_B625_003 1314D_B625_003
	Variable Wavelength Detector VWD (G1314D/E)	G1314E G1314D	B.06.23	006	1314E_B623_006 1314D_B623_006
	Variable Wavelength Detector VWD (G1314D/E)	G1314E G1314D	B.06.21	001	1314E_B621_001 1314D_B621_001
	Variable Wavelength Detector VWD (G1314D/E)	G1314E G1314D	B.06.20	003	1314E_B620_003 1314D_B620_003
	Variable Wavelength Detector VWD (G1314A/B/C)	G1314C	A.06.13	001	1314C_A613_001
	Variable Wavelength Detector VWD (G1314A/B/C)	G1314C	A.06.10	004	1314C_A610_004
	Variable Wavelength Detector VWD (G1314A/B)	G1314A/B	A.06.13	001	1314AB_A613_001
	Variable Wavelength Detector VWD (G1314A/B)	G1314A/B	A.06.10	004	1314AB_A610_004
	DAD / MWD (G1315C, G1365C, G1315D, G1365D) - B.06.25 [030]	G1315C G1315D G1365C G1365D	B.06.26	030	1315C_B626_030 1315D_B626_030 1365C_B626_030 1365D_B626_030
	DAD / MWD (G1315C, G1365C, G1315D, G1365D) - B.06.25 [030]	G1315C G1315D G1365C G1365D	B.06.25	030	1315C_B625_030 1315D_B625_030 1365C_B625_030 1365D_B625_030
	DAD / MWD (G1315C, G1365C, G1315D, G1365D) - B.06.25 [020]	G1315C G1315D G1365C G1365D	B.06.25	020	1315C_B625_020 1315D_B625_020 1365C_B625_020 1365D_B625_020
	DAD / MWD (G1315C, G1365C, G1315D, G1365D) - B.06.25	G1315C G1315D G1365C G1365D	B.06.25	003	1315C_B625_003 1315D_B625_003 1365C_B625_003 1365D_B625_003

Туре	Module	Product#	Revision	Build	Filename (.DLB)
	DAD / MWD (G1315C, G1365C, G1315D, G1365D) - B.06.23	G1315C G1315D G1365C G1365D	B.06.23	007	1315C_B623_007 1315D_B623_007 1365C_B623_007 1365D_B623_007
	DAD / MWD (G1315C, G1365C, G1315D, G1365D) - B.06.14	G1315C G1315D G1365C G1365D	B.06.14	001	1315C_B614_001 1315D_B614_001 1365C_B614_001 1365D_B614_001
	DAD / MWD (G1315C, G1365C, G1315D, G1365D) - B.06.13	G1315C G1315D G1365C G1365D	B.06.13	002	1315C_B613_002 1315D_B613_002 1365C_B613_002 1365D_B613_002
	DAD / MWD (G1315C, G1365C, G1315D, G1365D) - B.06.11	G1315C G1315D G1365C G1365D	B.06.11	001	1315C_B611_001 1315D_B611_001 1365C_B611_001 1365D_B611_001
	DAD / MWD (G1315C, G1365C, G1315D, G1365D) - B.06.10	G1315C G1315D G1365C G1365D	B.06.10	003	1315C_B610_003 1315D_B610_003 1365C_B610_003 1365D_B610_003
	Diode Array Detector (DAD) DAD/MWD (G1315A/B, G1365A/B)	G1315A/B	A.06.10	004	1315AB_A610_004
	Multiple Wavelength Detector (MWD)	G1365A/B	A.06.10	004	1365AB_A610_004
	1260 Infinity Fluorescence Detector (G1321B)	G1321B	A.06.11	020	1321B_A611_020
	Fluorescence Detector FLD (G1321A)	G1321A	A.06.11	005	1321A_A611_005
	Fluorescence Detector FLD (G1321A)	G1321A	A.06.10	004	1321A_A610_004
	Refractive Index Detector RID (G1362A)	G1362A	A.06.10	004	1362A_A610_004
Others					
	Thermostatted Column Compartment TCC SL+ (G1316C)	G1316C	A.06.17	001	1316C_A617_001
	Thermostatted Column Compartment TCC SL+ (G1316C)	G1316C	A.06.16	001	1316C_A616_001

1 1100/1200 Change Information

Actual Firmware Revisions

Туре	Module	Product#	Revision	Build	Filename (.DLB)
	Thermostatted Column Compartment TCC SL+ (G1316C)	G1316C	A.06.15	001	1316C_A615_001
	Thermostatted Column Compartment TCC SL+ (G1316C)	G1316C	A.06.14	001	1316C_A614_001
	Thermostatted Column Compartment TCC SL+ (G1316C)	G1316C	A.06.10	001	1316C_A610_001
	Thermostatted Column Compartment TCC / TCC SL (G1316A/G1316B)	G1316B	A.06.10	004	1316B_A610_004
	Column Compartment TCC (G1316A)	G1316A	A.06.10	004	1316A_A610_004
	Universal Interface Box (G1390A)	G1390A	A.06.10	001	1390A_A610_001
	Automation Interface (G2254A) (WPS, AFC)	G2254A	A.06.10	001	2254A_A610_001
	Valve (6 pos / 7 ports) Valves (G1156/57/58/59/60/62/63A/G1158B)	G1156A	A.06.10	001	1156A_A610_001
	Valve (2 pos / 10 ports)	G1157A	A.06.10	001	1157A_A610_001
	Valve (2 pos / 6 ports) SL	G1158B	A.06.10	001	1158AB_A610_001
	Valve (2 pos / 6 ports)	G1158A	A.06.10	001	1158AB_A610_001
	Valve (6 pos, column selection valve)	G1159A	A.06.10	001	1159A_A610_001
	Valve (12 pos / 13 port, prep scale)	G1160A	A.06.10	001	1160A_A610_001
	Valve (2 pos / 6 ports, micro)	G1162A	A.06.10	001	1162A_A610_001
	Valve (2 pos / 10 ports, micro)	G1163A	A.06.10	001	1163A_A610_001
	Chip Cube (G4240A)	G4240A	A.06.11	004	4240A_A611_004
	Chip Cube (G4240A)	G4240A	A.06.10	004	4240A_A610_004
Controller	Instant Pilot (G4208A)	G4208A	B.02.09	003	4208A_B209_003
	Instant Pilot (G4208A)	G4208A	B.02.08	002	4208A_B208_002
	Instant Pilot (G4208A)	G4208A	B.02.07	001	4208A_B207_001
	Instant Pilot (G4208A)	G4208A	B.02.06	007	4208A_B206_007
	Instant Pilot (G4208A)	G4208A	B.02.05	002	4208A_B205_002

Туре	Module	Product#	Revision	Build	Filename (.DLB)
	Control Module (G1323B)	G1323B	B.04.02		LCB402EN.BIN
Resident					
	Resident Firmware (all 1100/1200 modules)	GxxxxA-R	A.06.10	004	Res_A610_004
	Resident Firmware (for G1314D/E VWD, G1315C DAD SL/G1365C MWD SL and G1315D DAD/G1365D MWD)	GxxxxB-R	B.06.23	001	Res_B623_001
	Resident Firmware (for G1315C DAD SL/G1365C MWD SL abd G1315D DAD/G1365D MWD)	GxxxxB-R	B.06.10	001	Res_B610_001
	Resident Firmware (for G1314D VWD and G1314E VWD SL+)	GxxxxB-R	B.06.20	001	Res_B620_001
	Resident Firmware (G4208A Instant Pilot)	GxxxxA-R	B.02.09	003	Res_4208A_B209_003
	Resident Firmware (G4208A Instant Pilot)	GxxxxA-R	B.02.08	002	Res_4208A_B208_002
	Resident Firmware (G4208A Instant Pilot)	GxxxxA-R	B.02.07	001	Res_4208A_B207_001
	Resident Firmware (G4208A Instant Pilot)	GxxxxA-R	B.02.06	007	Res_4208A_B206_007
	Resident Firmware (G4208A Instant Pilot)	GxxxxA-R	B.02.05	002	Res_4208A_B205_002

Compatibility Matrices

Compatibility Overview (Hardware vs. Firmware)

Table 13Compatibility Matrix

Module	A.05.xx	A.06.01	A.06.02/05 B.01.02/06	A.06.1x/2x B.06.1x/2x
G1323A Control Module (A.02.03 [001]) *	Y	Ν	Ν	Ν
G1323B Control Module (B.03.22 and below)	Y	Ν	Ν	Ν
G1323B Control Module (B.04.02 and above)	N	Y	Y	Y
1100 series modules (A.05.11 and below)	Y	Ν	Ν	Ν
1100 series modules (A.06.01 and above)	N	Y	Y	Y
G1315C DAD / G1365C MWD (B.01.xx and above)	N	Y	Y	Y
G1315D DAD / G1365D MWD (B.01.04 and above)	N	Ν	Y	Y
G1314D VWD / G1314E VWD SL+ (B.06.20 and above)	N	Ν	Ν	Y
G4208A Instant Pilot (A.05.11/13) **	Y ***	Ν	Ν	Ν
G4208A Instant Pilot (B.01.02 and above)	N	Ν	Y	Y
1200 series modules (standard modules) ****	Y	Y	Y	Y
1200 series modules (G1312B, G1314C, G1316B, G1329B, G1367C, G1367D)	N/Y	N/Y	Y	Y
G4240 Chip Cube (A.06.01 and above)	N	Y	Y	Y
 1290 Infinity LC system G4212A DAD (B.06.23 and above) G4220A BinPump (B.06.23 and above) G4226A ALS (A.06.14 and above) G1316C (A.06.14 and above) G4208A Instant Pilot (B.02.08 and above) 	Ν	Ν	Ν	Y

G4208A Instant Pilot (B.02.08 and above)

* The G1323A Control Module does not work with the LAN/RS-232 Firmware Update Tool.

** This firmware does not support modules introduced with firmware releases A.06.xx or are not downgraded to its 400 bar equivalents. That includes G1156A, G1158B, G1312B, G1314B/C, G1315C/D, G1316B, G1329B, G1367B/C and G1365C/D.

This version was tested with revisions A.05.11/12, but should work with lower A.05.xx revisions (limitations might be possible).

- *** Only tested with A.05.09/10 and A.05.11/12
- **** might be downgraded to A.06.01 or A.05.xx.
- *****might be downgraded to A.06.10 or A.05.xx in "1100/1200 Series Compatibility and Emulation Mode" and working as "G13xxA" modules.

Notes:

- 1 The G1323B does not know the new 1200 series modules (G1312B, G1314B/C, G1367B/C). Only the features/settings of the "A" modules are available.
- **2** Firmware A.05.11 is not compatible with A.05.10 and below. No mixed systems allowed.
- **3** Firmware A.06.xx is not compatible with A.05.11. No mixed systems allowed.

Compatibility Matrix vs. Previous Revisions

For details refer to the document "FW_Compatibility_A.06.10_B.06.10.xls" provided with the firmware.

It includes the following compatibility information:

- to 1100/1200 firmware revisions A.06.01 or older
- to Agilent ChemStation software revisions
- to Agilent Cerity software revisions
- to Picard (MS-TOF software) revisions
- to Instant Pilot G4208A
- to Control Module G1323A/B

1 1100/1200 Change Information Emulation/Special Firmware

Emulation/Special Firmware

With the introduction of the 1200 Infinity LC series in July 2010, some new modules have been added to the portfolio and some received new hardware features. Therefore new "Emulation" firmware has been added in September 2010.

For details on using the emulation mode refer to the documentation in the set "Agilent HPLC Modules Firmware Update Tools & Procedures" on the Agilent Firmware download page.

Firmware Changes

NOTE Some information in the history is not very detailed and may refer just to specific commands. These are for 3rd party software writers only who need this information for their interfaces.

Resident Firmware

All Modules

Table 14 Resident Firmware

Resident firmware revision	Res_A610_004 for all standard 1100/1200 modules, Res_B610_001 for G1315C DAD SL, G1365C MWD SL, G1315D DAD and G1365D MWD Res_B620_001 for G1314D VWD, G1314E VWD SL+
New Features	None
Known Problems	None Documented
00/PV Recommendation	No repeat OQ/PV tests are recommended after update

CORE Changes

Modules with On-Board LAN (Nucleus)

Table 15 Modules with On-Board LAN (Nucleus) B.06.25

Bugfix	 Fixed sporadic problems with writing into EEPROMs and reading from empty EEPROMs. Fixed sporadic problem with RF tags. Sometimes the content of the RFID tags was unwanted deleted.
New Features	• Implemented new events EV10180, EV10181, EV10182, EV10183 for showing a change in the not-ready conditions. The large not-ready conditions cover 128 bit positions. The new events show each change in any bit-position.

Table 16 Modules with On-Board LAN (Nucleus) B.06.23

Bugfix	 Changed the FILE:DATA commands to accept section and key names with case-insensitiveness. Change is only relevant for local controller G1323B. Fixed a potential bug with a +1 index error when reading diagnostic buffers. This is only relevant for very large, so far never used, diagnostic buffers. Fixed a potential bug with a too small buffer for diagnostic buffers. This is only relevant for very large, so far never used, diagnostic buffers. Fixed the reset of COSY-lists. Sometimes a reset did not cover all elements of a COSY-list. Fixed the reset of COSY-lists. Sometimes a reset did not cover all elements of a COSY-list. Fixed the error handling if RF-Tags are in bad position. If RF-Tgas are in bad position for the antenna the state is now reliable in "no RF-tag found". Fixed that a single byte received via LAN was wrongly interpreted as unallowed. The LAN segmentation of Licop data may also use a single-byte segment. Therefore a single byte is now correctly interpreted as Licop data that is continued in the next segment. Fixed that the APG remote occasionally crashed on run start. Fixed that too early APG pulses disturbed the module initialisation. APG pulses during module initialization are now ignored. Fixed the raw data problem of never ending runs for runs shorter than the filter delay time.
New Features	Support of the one-wire EEPROMs was implemented.

All Standard Modules (Core Changes)

Table 17 All Standard Modules (Core Changes) A.06.10

Bugfix	 PVCS #1591: The Licop command OPEN_SOCKETS has the problem that information longer than 128 bytes is cut. As a resolution, the new Licop command OPEN_SOCKETS_EX was implemented with a larger buffer. PVCS #1615, #1621, #1622: CAP-module becomes very slow PVCS #1628: Added new instruction CPTM (check post time) PVCS #1560: TCC goes in Resident mode during FW-update of G4208A (Instant Pilot). PVCS #1544: There's a new state machine START_NOT_READY indicating "ready for start" (ES 0129) resp. "not ready for start" (ES 0128). PVCS #1568: Resolved problems in MO-CU. PVCS #1574: Module hanging in "WAITY_CONTR" if command ABRT is closely sent to STRT.
	 Remote PeakDetector lost messages. PVCS #1472: A run is now always stopped after an analysis. Before, an injector program with a longer duration than the run-time could have led to endless runs. Cycle time improvement. Now RESET-state prohibits a start.
New Features	 New Remote Services for ChipCube Event Controller Boost by a factor of ~20

G1315C/D DAD /G1365C/D MWD (Core Changes)

Table 18 G1315C/D DAD /G1365C/D MWD (Core Changes) B.06.26 [030]

Bugfix	 TeamTrack #006524, #006567 (TT-legacy #01261, #01304, PVCS #1804, #1858): Fixed 'hanging LAN interface'. Occasionally the LAN interface was hanging when there was loads of broadcast traffic. The LAN interface was completely blocked and only a power cycle helped after that. TeamTrack #006582 (TT-legacy #01319, PVCS #1873): Fixed deleting the time table occasionally resulted in crashes when downloading the next method. This bug only occurred if a special command was used for deleting the time table and if a method without time table was loaded after a method with time table. This bug only occurred in firmware revisions B.06.23, B.06.24 and B.06.25. Both fixes were introduced already for G4212A/B, see "Core Changes B.06.26/B.06.27" on page 75.
New Features	• None

Table 19 G1315C/D DAD /G1365C/D MWD (Core Changes) B.06.25 [020]

Bugfix	• none
New Features	 Support of new optical variable slit assembly that will be introduced in the optical units of G1315/65C/D in 2012. This firmware assures compatibility for both slit versions.

Table 20 G1315C/D DAD /G1365C/D MWD (Core Changes) B.06.25

Bugfix	 Fixed sporadic problems with writing into EEPROMs and reading from empty EEPROMs. Fixed sporadic problem with RF tags. Sometimes the content of the RFID tags was unwanted deleted.
New Features	 Implemented new events EV10180, EV10181, EV10182, EV10183 for showing a change in the not-ready conditions. The large not-ready conditions cover 128 bit positions. The new events show each change in any bit-position.

Table 21 G1315C/D DAD /G1365C/D MWD (Core Changes) B.06.10

Bugfix	 If command STRS was rejected with more than one reason, a PANIC occurred with system going to resident. This bug is fixed now. In very rare cases there was a possibility of a system crash if monitoring the actual status and asking for the status by a controller request was done at the same time. This bug is fixed now. PVCS #1590: The Licop command OPEN_SOCKETS has the problem that information longer than 128 bytes is cut. As a resolution, the new Licop command OPEN_SOCKETS_EX was implemented with a larger buffer. PVCS #1472: A run is now always stopped after an analysis. Before, an injector program with a longer duration than the run-time could have led to endless runs. Due to changes in the resident system (for supporting future products) the memory mapping was changed. The execution code is loaded to a higher address now, allowing the resident system being loaded to a lower address. This change requires to use the new resident system B.06.10. Older resident systems are incompatible with this change.
New Features	None

Pumps

1260 Infinity Pumps

Table 22 1260 Infinity Pumps (G5611A) A.06.10 [040]

Main firmware revision	5611A_A610_040
Released	October 2011
General	Same changes as on A.06.36 [001]
Bugfix	 TeamTrack #010620: Error event EE_DEGASSER_ADC (EE 2243) was erroneously displayed in case of heavy duty. TeamTrack #014574: G1311C emulated as G1311A used wrong pressure limits.
New Features	• TeamTrack #014475: G5611A can emulate G1311B in emulation mode.
Known Problems	None Documented
00/PV Recommendation	No repeat OQ/PV tests are recommended after update

Table 23 1260 Infinity Pumps (G1311C) A.06.10 [040]

Main firmware revision	1311C_A610_040
Released	October 2011
General	Same changes as on A.06.36 [001]
Bugfix	 TeamTrack #010620: Error event EE_DEGASSER_ADC (EE 2243) was erroneously displayed in case of heavy duty. TeamTrack #014574: G1311C emulated as G1311A used wrong pressure limits.
New Features	TeamTrack #014475: G5611A can emulate G1311B in emulation mode.
Known Problems	None Documented
00/PV Recommendation	No repeat OQ/PV tests are recommended after update

Table 24 1260 Infinity Pumps (G1311C) A.06.10 [030]

Main firmware revision	1311C_A610_030
Released	December 2010
General	This release is for the 1260 Infinitity version G1311C introduced July 2010. This firmware is required when downgrading the modules to A.06.10 firmware. It allows to operate the G1310C as G1311A (emulation mode).
Bugfix	TeamTrack #01492: Firmware A.06.04[020] and A.06.10[020] released for the Quaternary Pump G1311C calculated a pressure which was too high by a factor of about 1.4, potentially resulting in an overpressure error stopping measurements. The revisions A.06.04[030] and A.06.10[030] correct this issue. Only G1311C was affected.
New Features	None
Known Problems	None Documented
00/PV Recommendation	No repeat OQ/PV tests are recommended after update

1260 Infinity Pumps (G1310B, G1311B/C)

Table 251260 Infinity Pumps (G1310B, G1311B/C)

Main firmware revision	1310B_A610_020, 1311B_A610_020, 1311C_A610_020
Released	September 2010
Bugfix	This release is for the 1260 Infinitity version G1310B and G1311B/C introduced July 2010. This firmware is required when downgrading the modules to A.06.10 firmware. It allows to operate the G1310B as G1310A and G1311B/C as G1311A (emulation mode).
New Features	None
Known Problems	None Documented
00/PV Recommendation	No repeat OQ/PV tests are recommended after update

Firmware Changes

Standard Pumps (G1310A, G1311A, G1312A)

Table 26Standard Pumps (G1310A, G1311A, G1312A)

Main firmware revision	1310A_A610_005, 1311A_A610_005, 1312A_A610_005
Bugfix	None
New Features	 New RemoteServices for ChipLC: new traps in main-cosy-list: "PreInit- and PostInit-Wait"
Known Problems	None Documented
00/PV Recommendation	No repeat OQ/PV tests are recommended after update

1260 Infinity Binary Pump (G1312B)

Table 27 1260 Infinity Binary Pump (G1312B)

Main firmware revision	1312B_A610_020
Released	September 2010
Bugfix	This release is for the 1260 Infinitity version G1312B introduced July 2010. This firmware is required when downgrading the modules to A.06.10 firmware. It allows to operate the G1312B as G1312A (emulation mode). G1312B pumps that have FW A.06.10 [005] installed, do not require [020]. Difference is the support of the new SSV with [020].
New Features	None
Known Problems	None Documented
00/PV Recommendation	No repeat OQ/PV tests are recommended after update

Binary Pump SL (G1312B)

Table 28Binary Pump SL (G1312B)

Main firmware revision	1312B_A610_005 (initial firmware)
Bugfix	• Event numbers for SealWash changed, was dublicated with 1361A purge event numbers.
New Features	None
Known Problems	None Documented
00/PV Recommendation	No repeat OQ/PV tests are recommended after update

Prep Pump (G1361A)

Table 29Prep Pump (G1361A)

Main firmware revision	1361A_A610_004
Bugfix	None - system release
New Features	None
Known Problems	None Documented
00/PV Recommendation	No repeat OQ/PV tests are recommended after update

1260 Infinity Micro Pump (G1376A)

Table 30 1260 Infinity Micro Pump (G1376A)

Main firmware revision	1376A_A611_020
Released	September 2010
Bugfix	None
New Features	This release is for the 1260 Infintity version introduced July 2010. This firmware is required when downgrading the module to A.06.11 firmware. G1376A pumps that have FW A.06.10 [005] installed, do not require [020]. Difference is the support of the new SSV with [020].
Known Problems	None Documented
0Q/PV Recommendation	No repeat OQ/PV tests are recommended after update

Micro Pump (G1376A)

Table 31 Micro Pump (G1376A) - A.06.10

Main firmware revision	1376A_A610_005
Bugfix	None - system release
New Features	None
Known Problems	None Documented
00/PV Recommendation	No repeat OQ/PV tests are recommended after update

1 1100/1200 Change Information Firmware Changes

1260 Infinity Nano Pump (G2226A)

Table 32 1260 Infinity Nano Pump (G2226A)

Main firmware revision	2226A_A611_020
Released	September 2010
Bugfix	None
New Features	This release is for the 1260 Infinitity version introduced July 2010. This firmware is required when downgrading the module to A.06.11 firmware. G2226A pumps that have FW A.06.11 [005] installed, do not require [020]. Difference is the support of the new SSV with [020].
Known Problems	None Documented
00/PV Recommendation	No repeat OQ/PV tests are recommended after update

Nano Pump (G2226A)

Table 33Nano Pump (G2226A)

Main firmware revision	2226A_A611_005
Bugfix	None
New Features	Improved cycle times (gradient delay reduction) together with CLC G4240A.
Known Problems	None Documented
00/PV Recommendation	No repeat OQ/PV tests are recommended after update

Table 34Nano Pump (G2226A)

Main firmware revision	2226A_A610_005
Bugfix	None - system release
New Features	None
Known Problems	None Documented
00/PV Recommendation	No repeat OQ/PV tests are recommended after update

Autosamplers

Autosamplers (G1313A, G1329A/B, G1389A, G2260A)

Main firmware revision	1313A_A610_006, 1329A_A610_006, 1329B_A610_006, 1389A_A610_006, 2260A_A610_006
Bugfix	 "PVCS #1643: new commands ACT:DRPO?, ACT:INPO? ("last draw/inject sample location"), ACT:DRVO?, ACT:INVO? ("last draw/inject volume"). PVCS #1602: switching the light of the sample chamber failed.
New Features	None
Known Problems	None Documented
0Q/PV Recommendation	No repeat OQ/PV tests are recommended after update

Table 35Autosamplers (G1313A, G1329A/B, G1389A, G2260A)

1260 Infinfinty Autosampler (G1367E)

Table 36 1260 Infinity Autosampler (G1367E)

Main firmware revision	1367E_A616_001
Released	September 2010
Changes	This release is for the 1260 Infintity version G1367E introduced July 2010. This firmware is required when downgrading the module to A.06.16 firmware. It allows to operate the G1367E as G1367A/B/C/D (emulation mode).
Known Problems	None Documented
OQ/PV Recommendation	No repeat OQ/PV tests are recommended after update

High Performance Autosamplers (G1367A/B/C/D, G1377A, G2258A)

Table 37 High Performance Autosamplers (G1367A/B/C/D, G1377A, G2258A)

Main firmware revision	1367A_A616_001, 1367B_A616_001, 1367C_A616_001, 1367D_A616_001, 1377A_A616_001, 2258A_A616_001
Bugfix	 PVCS #1726: (only G1377A) Fixed that the 40 μl-loop capillary was not supported. PVCS #1861: Fixed that sporadically a software watchdog occurred when switching the valve to bypass after sample was flushed out (in the modes "overlapped injection after sample is flushed out" or "automated delay volume reduction"). PVCS #1750, #1834: Fixed that a mix in flush port let the module crash. PVCS #1715: Fixed that the module showed 'ready' during heating/cooling when switching the thermostat off and immediately on again. Since the module is still heating/cooling the module now correctly shows 'not ready'. PVCS #1686: Fixed that the module showed 'not ready' with temperature control set to 'not controlled'. If the thermostat is switched off, the temperature control is set to 'not controlled' and the "enable analysis within +/- 1 degree" is enabled, the module wrongly showed 'not ready' instead of 'ready'. PVCS #1864: Allow manual moving of the theta arm during maintenance procedures "change needle" and "change loop". PVCS #1860: (G4226A only) Fixed that the module sometimes wrongly reported EE4706 (missing vessel) after measuring the blind seat. PVCS #1865: Implemented to perform a 'RESET' after each maintenance procedure finished. This is wanted for safety reasons to prevent the needle from possible damage after maintenance procedures.
New Features	• None
Known Problems	None Documented
00/PV Recommendation	No repeat OQ/PV tests are recommended after update

Main firmware revision	1367A_A612_003, 1367B_A612_003, 1367C_A612_003, 1367D_A612_003, 1377A_A612_003, 2258A_A612_003
Bugfix	 PVCS #1645: The actual draw/inject volume was too high for High-Flow-WPS if loop-overfilling-mode was selected. PVCS #1655: Auto-power-on (APON) did not work if thermostat temperature was set to 'not controlled'. PVCS #1673: "valve switching failed" error in case of 'overlapped injection after time', 'valve switching times = 0' and injector purge kit installed and enabled. PVCS #1678: Fixed offset for flush seat. The offset was not reproducibly linked to a special z-position. Now offset=0 means "same z-position as if needle is in seat". No PVCS: Some changes for improvement of speed performance, e.g. the "wait equilibration time" before draw was removed. No PVCS: Fixed a sporadic crash at CNOF (end of needle change procedure).
New Features	 New module type added: G1367D Introduction of High Performance Autosampler SL+ G1367D
Known Problems	None Documented
0Q/PV Recommendation	No repeat OQ/PV tests are recommended after update

Table 38 High Performance Autosamplers (G1367A/B/C/D, G1377A, G2258A)

Table 39 High Performance Autosamplers (G1367A/B/C/D, G1377A, G2258A)

Main firmware revision	1367A_A611_001, 1367B_A611_001, 1367C_A611_001, 1377A_A611_001, 2258A_A611_001
Bugfix	 PVCS #1647: Injector valve cleaning was executed prior to begin of run instead of waiting for the respective times within the run. That caused too early valve switching. in case of LC-Chip/MS if a trap volume is given
New Features	• None
Known Problems	None Documented
0Q/PV Recommendation	No repeat OQ/PV tests are recommended after update

Firmware Changes

High Performance Autosamplers (G1367D)

Table 40 High Performance Autosamplers (G1367D)

Main firmware revision	1367D_A610_020
Released	September 2008
Changes	 Because the G1367D High Performance Autosampler SL+ is using the same main board as the G1367C High Performance Autosampler SL it is possible to load the G1367C firmware versions older than A.06.12 on to it. As the G1367D has a different metering device as the G1367C, problems may occur with some softwares which always assumes the sampler has a 100µl metering device and thus inject 2,5x too little or even gives an error. In order to overcome this problem there are two G1367D specific firmwares available (A.06.10 and A.06.03). The procedure to downgrade to these FW's is decribed below. This procedure should always be followed in order to avoid problems. Load firmware A.06.12 to G1367D used as a G1367C (if already a G1367D ignore this step) Re-type the sampler to G1367D (if already a G1367D ignore this step) Load new G1367D specific firmware (A.06.10 or A.06.03) Re-type the sampler to G1367D. Firmware downgrade for G1367D re-typed to a G1367C using other FW's If for any reason a different firmware revision is needed and an original G1367C FW isloaded there is a risk that the sampler will not inject the correct volume. Ensure correct operation upon completion of FW install. The G1367D will operate according to G1367C specifications if operated with a G1367C firmware.
Known Problems	None Documented
00/PV Recommendation	No repeat OQ/PV tests are recommended after update

Main firmware revision	1367A_A610_006, 1367B_A610_006, 1367C_A610_006, 1377A_A610_006, 2258A_A610_006
Bugfix	 "PVCS #1643: new commands ACT:DRPO?, ACT:INPO? ("last draw/inject sample location"), ACT:DRVO?, ACT:INVO? ("last draw/inject volume"). PVCS #1602: switching the light of the sample chamber failed. PVCS #1557: DSPD, ESPD, IVOL is set to default when loop or seat capillary is changed by MPRM. PVCS #1570: Two state machines (Metering-Device, Peristaltic Pump) weren't reported as startup events, though the changes were reported.
New Features	 New location (wash port) for commands EJCT, DRAW, PURG, PURS. Implemented new injector purge functionality using the kit. (not G2258A).
Known Problems	None Documented
00/PV Recommendation	No repeat OQ/PV tests are recommended after update

Table 41 High Performance Autosamplers (G1367A/B/C/D, G1377A, G2258A)

Detectors

1260 Infinity Variable Wavelength Detector (G1314F)

Main firmware revision	1314F_B625_003
Released	September 2010
Changes	This release is for the 1260 Infintity version G1314F introduced July 2010. This firmware is required when downgrading the module to B.06.25 firmware. It allows to operate the G1314F as G1314D (emulation mode).
Bugfix	None
New Features	None
Known Problems	None Documented
00/PV Recommendation	No repeat OQ/PV tests are recommended after update

Table 421260 Infinity Variable Wavelength Detector (G1314F) - B.06.25

Variable Wavelength Detector VWD (G1314D/E)

Main firmware revision	1314E_B625_003, 1314D_B625_003, requires resident firmware Res_B623_001
Bugfix	 Core changes only, see Table 15, "Modules with On-Board LAN (Nucleus) B.06.25," on page 32.
New Features	None
Known Problems	None Documented
00/PV Recommendation	No repeat OQ/PV tests are recommended after update

 Table 43
 Variable Wavelength Detector VWD (G1314D/E) - B.06.25

Main firmware revision	1314E_B623_006, 1314D_B623_006, requires resident firmware Res_B623_001
Bugfix	• Fixed an error in the operating system trace (TraceOS/oslog debugging feature). This error only occurred in revisions B.06.20 and B.06.21: If more than 11 warnings were written to the trace, the system started to write all further warnings to wrong memory locations. This could lead to serious errors and crashes (mostly panics with "unexpected exception" 0x92000113 "data store translation miss exception").
New Features	None
Known Problems	None Documented
00/PV Recommendation	No repeat OQ/PV tests are recommended after update

Table 44 Variable Wavelength Detector VWD (G1314D/E) - B.06.23

Table 45 Variable Wavelength Detector VWD (G1314D/E) - B.06.21

Main firmware revision	1314E_B621_001, 1314D_B621_001, requires resident firmware B.06.20
Bugfix	 PVCS #1697: Fixed the bug that setting the attenuation of the AnalogOutput to 4000 was not working. PVCS #1716: Fixed that rejection of timetable sample scan did not send an event. Two new
	events are implemented: EV 7352 (EV_BLANK_NOT_AVAILABLE) if trying to take a sample scan without having a blank scan.
	EV 7353 (EV_BLANK_MISMATCH) if trying to take a sample scan without having the range covered by the available blank scan.
	 PVCS #1717: Fixed the bug that the detector delivered the temperature of the cell in the wrong scale. The temperature was wrong by a factor of 1/100 and caused problems if TCC's temperature was chosen as same "as detector cell".
New Features	None
Known Problems	None Documented
OQ/PV Recommendation	No repeat OQ/PV tests are recommended after update

1100/1200 Change Information 1 **Firmware Changes**

Variable Wavelength Detector VWD (G1314D/E) - B.06.20 Table 46

Main firmware revision	1314E_B620_003, 1314D_B620_003, requires resident firmware B.06.20
Bugfix	Initial release
New Features	New 1200 series VWD and VWD-SL Plus
Known Problems	None Documented
00/PV Recommendation	No repeat OQ/PV tests are recommended after update

Variable Wavelength Detector VWD (G1314A/B/C)

Table 47 Variable Wavelength Detector VWD (G1314A/B/C)

Main firmware revision	1314AB_A613_001, 1314C_A613_001
Bugfix	This revision solves ignition problems with UV lamps that require continuous heating (standard VWD lamps G1314-60100/-60101). The heating time has been increased from 12 to 20 seconds.
New Features	None
Known Problems	None Documented
00/PV Recommendation	No repeat OQ/PV tests are recommended after update

Table 48 Variable Wavelength Detector VWD (G1314A/B/C)

Main firmware revision	1314AB_A610_004, 1314C_A610_004
Bugfix	None - system release
New Features	None
Known Problems	None Documented
00/PV Recommendation	No repeat OQ/PV tests are recommended after update

DAD/MWD (G1315A/B, G1365A/B)

Table 49 DAD/MWD (G1315A/B, G1365A/B)

Main firmware revision	1315AB_A610_004, 1365AB_A610_004 The firmware is the same for A and B versions.
Bugfix	 PVCS #1616: now it is possible to take a SCAN even another controller has locked CLASS_START. The command SCAN now belongs to CLASS_CONTROL
New Features	None
Known Problems	None Documented
00/PV Recommendation	No repeat OQ/PV tests are recommended after update

DAD / MWD (G1315C, G1365C, G1315D, G1365D)

Table 50 DAD / MWD (G1315C, G1365C, G1315D, G1365D) - B.06.26[030]

Main firmware revision	1315C_B626_030, 1315D_B626_030, 1365C_B626_030, 1365D_B626_030
Resident firmware revision	Res_B623_001
Date Introduced	February 2014
General	The fix in the CORE part was already implemented with the G4212A/B DAD firmware. Now it has been released also for the G1315/65C/D detectors.
Bugfix	• See "G1315C/D DAD /G1365C/D MWD (Core Changes) B.06.26 [030]" on page 34
New Features	• None
Known Problems	None Documented
00/PV Recommendation	No repeat OQ/PV tests are recommended after update

Table 51 DAD / MWD (G1315C, G1365C, G1315D, G1365D) - B.06.25 [030]

Main firmware revision	1315C_B625_030, 1315D_B625_030, 1365C_B625_030, 1365D_B625_030
Resident firmware revision	Res_B623_001
Date Introduced	May 2012
General	Must be used with optical units that have the new VSA micro slit assembly. This firmware assures compatibility for both slit versions.
Bugfix	• None
New Features	 Support of future new VSA micro slit assembly. This new VSA micro slit assembly will replace the current slit assembly (planned for July/August 2012).
Known Problems	None Documented
00/PV Recommendation	No repeat OQ/PV tests are recommended after update

Table 52 DAD / MWD (G1315C, G1365C, G1315D, G1365D) - B.06.25 [020]

0Q/PV Recommendation	No repeat OQ/PV tests are recommended after update
Known Problems	None Documented
New Features	Support of new optical variable slit assembly that will be introduced in the optical units of G1315/65C/D in 2012. This firmware assures compatibility for both slit versions.
Bugfix	• None.
Release Date	September 2011
Resident firmware revision	Res_B623_001
Main firmware revision	1315C_B625_020, 1315D_B625_020, 1365C_B625_020, 1365D_B625_020

Main firmware revision	1315C_B625_003, 1365D_B625_003, 1365C_B625_003, 1365D_B625_003
Resident firmware revision	Res_B623_001
Bugfix	 Core changes, see Table 15, "Modules with On-Board LAN (Nucleus) B.06.25," on page 32. PVCS #1841: Fixed that wavelength calibration always failed if the VIS lamp was turned on. This bug was introduced with revision B.06.23 and only occurred in revision B.06.23.
New Features	None.
Known Problems	None Documented
00/PV Recommendation	No repeat OQ/PV tests are recommended after update

Table 53 DAD / MWD (G1315C, G1365C, G1315D, G1365D) - B.06.25

Table 54 DAD / MWD (G1315C, G1365C, G1315D, G1365D) - B.06.23

Main firmware revision	1315C_B623_007, 1315D_B623_007, 1365C_B623_007, 1365D_B623_007
Resident firmware revision	Res_B623_001
Bugfix	 PVCS #1631: Fixed that reconnect via RS232 was not possible. It was possible to connect via RS232, but disconnect and reconnect was not possible before next power-on. Fixed occasional crash after traffic bursts (e.g. ARP request attacks) in LAN interface. After the LAN burst the LAN interface took too much of CPU time and was leading to watchdog timeouts of other processes. Take-over the update of the flash file-system library FFX. The old library contained a bug that led occasionally to crashed flash disks after power-cycle.
New Features	None.
Known Problems	None Documented
00/PV Recommendation	No repeat OQ/PV tests are recommended after update

Table 55 DAD / MWD (G1315C, G1365C, G1315D, G1365D) - B.06.14

1315C_B614_001, 1315D_B614_001, 1365C_B614_001, 1365D_B614_001
Res_B610_001
 PVCS #1680: Fixed occasional crash with out-of-memory. Sometimes the I2C bus did not answer in the specified time (for board temperature readings). The endless waiting for the answer led to signal consumption in the processes signal queue and the module's firmware was crashing with out-of-memory. Fixed by using a time-out to keep the process running. PVCS #1712: Fix to support the Kingston 1 GB compact flash card.
None.
None Documented
No repeat OQ/PV tests are recommended after update

Table 56 DAD / MWD (G1315C, G1365C, G1315D, G1365D) - B.06.13

Main firmware revision	1315C_B613_002, 1315D_B613_002, 1365C_B613_002, 1365D_B613_002
Resident firmware revision	Res_B610_001
Bugfix	 Fixed bug in slope-threshold based fraction collection. If the threshold condition became true without slope condition then it could have happened that the first peak of next run wasn't collected. Peak based fraction collection: If a peak timeout occurs the end of peak time was too late to an amount of up to one data point, i.e. at default peak width the fraction ended up to 0.4s too late. This causes a change in fraction width by lower than 2%. This is not relevant to purification solutions, as peak timeout is used mainly for addressing wrong down-slope-parameterization and in this case the collected fraction contains far more volume than expected. Fixed occasional crash after traffic bursts (e.g. ARP request attacks) in LAN interface. After the LAN burst the LAN interface took too much of CPU time and was leading to watchdog timeouts of other processes.
New Features	None.
Known Problems	None Documented
00/PV Recommendation	No repeat OQ/PV tests are recommended after update

Table 57 DAD / MWD (G1315C, G1365C, G1315D, G1365D) - B.06.11

1315C_B611_001, 1315D_B611_001, 1365C_B611_001, 1365D_B611_001
Res_B610_001
 Occasionally there was a problem in running out of internal used buffers for raw-data, leading to a crash. Increased the number of buffers to a value sufficient for all cases.
None.
None Documented
No repeat OQ/PV tests are recommended after update

Table 58 DAD / MWD (G1315C, G1365C, G1315D, G1365D) - B.06.10

Main firmware revision	1315C_B610_003, 1315D_B610_003, 1365C_B610_003, 1365D_B610_003
Resident firmware revision	Res_B610_001
Bugfix	See CORE changes "G1315C/D DAD /G1365C/D MWD (Core Changes)" on page 34.
New Features	None.
Known Problems	None Documented
00/PV Recommendation	No repeat OQ/PV tests are recommended after update

1260 Infinity Fluorescence Detector (G1321B)

Table 59 1260 Infinity Fluorescence Detector (G1321B)

Main firmware revision	1321B_A611_020
Released	September 2010
Bugfix	This release is for the 1260 Infinitity version G1321B introduced July 2010. This firmware is required when downgrading the module to A.06.11 firmware. It allows to operate the G1321B as G1321A (emulation mode). IMPORTANT: This version should be used in emulation mode only. Otherwise, the G1321B will not reach the READY state!
New Features	None
Known Problems	None Documented
00/PV Recommendation	No repeat OQ/PV tests are recommended after update

Fluorescence Detector FLD (G1321A)

Table 60 Fluorescence Detector FLD (G1321A)

Main firmware revision	1321A_A611_005
Bugfix	 PVCS #1705: "ADC overflow" event was not sent for channel 2, 3, 4. The event is now sent for all channels. CS PVCS #14806: Complementary wavelength in spectra header had wrong unit. Due to the wrong unit specification the complementary wavelength was wrongly scaled which lead to random numbers. Due to a bug in the Agilent ChemStation, this fix will not take effect in current ChemStation releases (B.04.01 and below). The displayed unit range will still be wrong. Future ChemStation releases (planned for B.04.01 Service Pack 1) will fix the bug and will then show the correct unit range. The fix works only with firmware A.06.11 plus B.04.01 Service Pack 1.
New Features	 PVCS #1704 Up to firmware A.06.10, an "ADC overflow" was not visible in the chromatogram under certain method conditions. Overflow could be concealed by smoothing of a filter and thus not visible for the user. In the Agilent ChemStation, the "ADC overflow" event was only shown in the logbook. This problem did only occur if the Peakwidth (Responsetime) parameter has been set similar or larger than the real width of the chromatographic peak.
Known Problems	None Documented
0Q/PV Recommendation	No repeat OQ/PV tests are recommended after update

Table 61 Fluorescence Detector FLD (G1321A)

Main firmware revision	1321A_A610_004
Bugfix	None - system release
New Features	None
Known Problems	None Documented
00/PV Recommendation	No repeat OQ/PV tests are recommended after update

Firmware Changes

Refractive Index Detector RID (G1362A)

Table 62 Refractive Index Detector RID (G1362A)

Main firmware revision	1362A_A610_004
Bugfix	PVCS #1593: WaitTime after Purge was waited twice.
New Features	None
Known Problems	None Documented
00/PV Recommendation	No repeat OQ/PV tests are recommended after update

Other Modules

Thermostatted Column Compartment TCC SL+ (G1316C)

Table 63	Thermostatted Column Compartment TCC SL+	(G1316C) (A.06.17)
----------	--	--------------------

Main firmware revision	1316C_A617_001	
Resident firmware revision	Res_A610_004	
Release Date	December 2009	
Bugfix	 Implemented restoring mechanism for lost tag contents. If the module was switched off whilst the RFID tag was accessed for writing, the content of the tag was lost. Now, a safe restoring mechanism is implemented. Wrong number of the error event for "valve initialization failed". Now the correct error 	
	event EE_VALVE_INIT_FAILED is sent with the correct number EE 2875 instead of the wrong EE 2860.	
	• TeamTrack #01141, #01146, #01344 (PVCS #1679, #1685, #1898): Increased the	
	following ranges: column length to 500 mm, column diameter to 50.0 mm, max. pressure to 2000 bar and max temperature to 250°C	
New Features	 Implemented state events ES_VALVE_PRESENT (ES 2879) and 	
	ES_VALVE_NOT_PRESENT (ES 2878) for showing presence or absence of a supported valve.	
Known Problems	None Documented	
00/PV Recommendation	No repeat OQ/PV tests are recommended after update	

Firmware Changes

Table 64 Thermostatted Column Compartment TCC SL+ (G1316C) (A.06.16)

Main firmware revision	1316C_A616_001
Resident firmware revision	Res_A610_004
Release Date	October 2009
Bugfix	 PVCS #1889: Up to firmware A.06.15, the ports #1 and #2 of the 2 pos/6 port ultra-high pressure valve 1200 bar (5067-4117) were interchanged (1290 Infinity TCC).
New Features	• None
Known Problems	None Documented
0Q/PV Recommendation	No repeat OQ/PV tests are recommended after update

Table 65 Thermostatted Column Compartment TCC SL+ (G1316C) (A.06.15)

Main firmware revision	1316C_A615_001,
Resident firmware revision	Res_A610_004
Release Date	October 2009
Bugfix	• None
New Features	• PVCS #1811: The valve initialization did not finish after power-up, if the special toggle mechanism with negative valve position was used before power-off.
Known Problems	None Documented
00/PV Recommendation	No repeat OQ/PV tests are recommended after update

Main firmware revision	1316C_A614_001,
Bugfix	• None
New Features	 Implemented the Valve Cluster mechanism. This mechanism enables synchronous switching of column selection valves in several TCCs. Implemented the Pressure Limit Cluster mechanism. This mechanism enables the TCCs to request a High Pressure Limit at the pump in order to protect the column switching valve and the column from over-pressure. Redefinition of RFID Tag contents of the column switching valve. Major change: valve serial number no longer modifiable at customer side.
Known Problems	None Documented
0Q/PV Recommendation	No repeat OQ/PV tests are recommended after update

Table 66 Thermostatted Column Compartment TCC SL+ (G1316C) (A.06.14)

Table 67 Thermostatted Column Compartment TCC SL+ (G1316C) (A.06.10)

Bugfix Known Problems	Initial release of G1316C. None Documented
Known Problems	None Documented No repeat OQ/PV tests are recommended after update

Firmware Changes

Thermostatted Column Compartment TCC / TCC SL (G1316A/G1316B)

Table 68 Thermostatted Column Compartment TCC / TCC SL (G1316A/G1316B)

Main firmware revision	1316A_A610_004, 1316B_A610_004
Bugfix	 PVCS #1613: in case no CSV is installed both ColldTag should be incremented. PVCS #1560: TCC goes in Resident mode during FW-update of G4208A (Instant Pilot).
Known Problems	None Documented
00/PV Recommendation	No repeat OQ/PV tests are recommended after update

Fraction Collector (G1364A/B/C/D)

Table 69 Fraction Collector (G1364A/B/C/D)

Main firmware revision	1364A-D_A610_006
Bugfix	 "PVCS #1630: uS-FC stays permanently in ABORT-state when it is in state WAIT_FOR_RESET and receives command ABRT. PVCS #1627: avoid crash "Software Watchdog" PVCS #1609: AFC-cluster: after RSET not possible to open the front door. PVCS #1610: missing event EV 4263 (TrayChangeFinished). PVCS #1602: switching the light of the sample chamber failed. PVCS #1553: don't use Reserved Locations for fractions. send EV_SYS_CHANGED (EV 0201) in case any cluster configuration is changed or in case any delay is changed.
New Features	query next free position: ACT:NPOS?
Known Problems	None Documented
00/PV Recommendation	No repeat OQ/PV tests are recommended after update

Firmware Changes

Universal Interface Box (G1390A)

Table 70 Universal Interface Box (G1390A)

Main firmware revision	1390A_A610_001
Bugfix	• If a CAN slave's host goes into resident the CAN slave didn't notice at all that the host is gone.
New Features	Introduced Run-State-Events ES 0104, ES 0103.
Known Problems	None Documented
00/PV Recommendation	No repeat OQ/PV tests are recommended after update

Automation Interface (G2254A)

Table 71 Automation Interface (G2254A)

Main firmware revision	2254A_A610_001
Bugfix	• If a CAN slave's host goes into resident the CAN slave didn't notice at all that the host is gone.
New Features	Introduced Run-State-Events ES 0104, ES 0103.
Known Problems	None Documented
00/PV Recommendation	No repeat OQ/PV tests are recommended after update

Valves (G1156/57/58/59/60/62/63A/G1158B)

Table 72 Valves (G1156/57/58/59/60/62/63A/G1158B)

Main firmware revision	1156A_A610_001, 1157A_A610_001, 1158AB_A610_001, 1159A_A610_001, 1160A_A610_001, 1162A_A610_001, 1163A_A610_001	
Bugfix	• If a CAN slave's host goes into resident the CAN slave didn't notice at all that the host is gone.	
New Features	None	
Known Problems	None Documented	
0Q/PV Recommendation	No repeat OQ/PV tests are recommended after update	

Chip Cube (G4240A)

Table 73Chip Cube (G4240A)

Main firmware revision	 vision 4240A_A611_004 Fixed the bug that toggling next position with Outer Rotor (VOP x; with -7 <= x <= -2) caused G4240A to fall to resident system. 	
Bugfix		
New Features	 Improved cycle times (gradient delay reduction) together with Micro Pump G1376A or Nano Pump G2226A. 	
	 Implemented to support "valve next position" for prepare phase within an analysis. 	
Known Problems	None Documented	
0Q/PV Recommendation	No repeat OQ/PV tests are recommended after update	

Table 74Chip Cube (G4240A)

Main firmware revision	4240A_A610_004	
Bugfix	• PVCS #1611: Support new chip layouts by adding a new chip related offset, that is chip specific and listed in the chip's description.	
New Features	None	
Known Problems	None Documented	
00/PV Recommendation	No repeat OQ/PV tests are recommended after update	

Local Controllers

Instant Pilot (G4208A)

Table 75Instant Pilot (G4208A) B.02.09

Main firmware revision	4208A_B209_003 (build number was not final at print of this document.) Res_4208A_B209_003
Date Introduced	September 2009
Bugfix	 PVCS #1200: Missing "Save" dialog during modifying method, when using delete line/all in time table. PVCS #1221: (G4220A) Changes in "Solvent Channel X" or "Injector Program" marks the method as changed '*' but on 'Exit' no "Save changes ?" dialog was shown. PVCS #1222: (G1316C) Actual valve position on status screen The actual position was not shown, only a '-' was visible. Also after the valve switched the actual position stays at '-'. PVCS #1229: Aborted wavelength calibration written into DAD logbook without mention of the abort. PVCS #1231: (NUCLEUS) New events for LongNotReady and 1290 Pump NotReady. There are 3 new events send from firmware to indicate changes in long not ready bits. They are shown as unknown in the earlier revisions. The 1290 Pump has implemented additional not ready conditions (TUNING, DEFILL, REMOVE_AIR). PVCS #1237 (in B.02.08 only): The illumination of G4226A (1290 Infinity ALS) is missing. Neither the light at a new G4226A is switched on nor the user interface for illumination is available. PVCS #1238 (in B.02.08 only): An Instant Pilot (G4208A) connected to a 1290 Infinity LC System and running firmware revision B.02.08 freezes after power-cycling the LC System. And minor changes in screens and help text.
New Features	 (G4220A) Added a line in status tile "Dynamic Pressure Limit" that indicates the currently used pressure limit.
Known Problems	Compatibility Issues: Instant Pilots with firmware B.02.09, B.02.08 and B.02.07 and new main board cannot be downgraded to B.02.06 and below (also not to A.05.13). This shows up on Instant Pilots manufactured in Malaysia - with MY serial numbers and B.02.09 installed).
Pre-requisites	Requires A.06.02/B.01.02 or above on all 1100/1200/1290 modules
OQ/PV Recommendation	No repeat OO/PV tests are recommended after update

Table 76Instant Pilot (G4208A) B.02.08

Main firmware revision	4208A_B208_002 Res_4208A_B208_002
Date Introduced	July, 2009
 PVCS #1161: Maintenance: valve synchronize -> actual showed always "0" in any selected position. PVCS #1162: DAD/MWD Intensity Test - Limit 501-950 nm Lowest intensity in rar 501nm - 950nm: greater 2000 counts. Same limits for G1315A/B/C/D and G1365A PVCS #1163: "GHOM" parameter missing in Configuration of ALS. Added function Autosampler go back to home position after every injection. E.g. when using a robe to load vials and the ALS transport arm gets hit if it doesn't move back to home be injections. PVCS #1164: Injector Program - added extended "draw from vial +" command PVCS #1166: DAD/MWD Bandwith limits wrong. The limits for the bandwith of sa WL is 1-400 nm in steps of 1 nm, for reference WL is 1 to 340 nm in steps of 1 nm. entry is checked against the limit e.g. a sample WL of 350 nm would not allow 400 +/-200). Same implementation now as in ChemStation. PVCS #1167: Limits of Holmium test changed to +/- 1 nm (G1314A/B/C/D/E VM PVCS #1167: Fraction Collection / Manual trigger. Instant Pilot and ChemStation a different fraction times due to update problem. PVCS #1196 EMF limit for TCC not updated. This EMF for the Peltier power has b removed to overcome conflict with ChemStation B.04.02 (1290 Infinity) 	
New Features	 Support for 1290 Infinity LC Modules G4212A Infinity DAD G4220A Infinity Binary Pump G4226A Infinity ALS G1316C Infinity TCC
Known Problems	Compatibility Issues: Instant Pilots with firmware B.02.09, B.02.08 and B.02.07 and new main board cannot be downgraded to B.02.06 and below (also not to A.05.13). This shows up on Instant Pilots manufactured in Malaysia - with MY serial numbers and B.02.09 installed).
Pre-requisites	Requires A.06.02/B.01.02 or above on all 1100/1200 modules
00/PV Recommendation	No repeat OQ/PV tests are recommended after update

Firmware Changes

Table 77Instant Pilot (G4208A) B.02.07

Main firmware revision	4208A_B207_001 Res_4208A_B207_001
Date Introduced	July, 2008
Bugfix	 PVCS #1118: Extended FLD wave length range EX 200 - 1200 nm, EM 200 - 1200 nm PVCS #1120: Added FLD - PMT Gain Test (was missing) PVCS #1121: Added PMT - Gain Settings PMT gain settings in the method shows the value as 2^X. This is different to the ChemStation where we have just the value X. PVCS #1119: Fixed ALS needle change procedure During the Change Needle procedure (Maintenance ALS) you are moving the needle down via button "needle down". When the needle reaches the needle seat the message "Needle already in lowest position" shows up and the buttons "Needle up", "Needle down" and "Continue" disappear. So, no chance to move the needle up again. "Abort" is the only way to leave this function. Change needle maintenance changed to a two-step procedure. Step 1 moves gripper and needle to change position, step 2 moves gripper and needle back to home position after needle changed. PVCS #1122: Printing of DAD calibration result When printing the Calibration report with G1315C DAD-SL Internal Print Error #5 showed up. PVCS #1139: Extend pressure range in column tag edit dialog to 02000 bar (was limited to 400 bar)
New Features	 Support for G1314D VWD and G1314E VWD SL+ Support for G1367D High Performance Autosampler SL+ Start/stop sequence at/from a selected sequence line Support of new flash ROM type on Instant Pilot main board
Known Problems	Compatibility Issues: Instant Pilots with firmware B.02.09, B.02.08 and B.02.07 and new main board cannot be downgraded to B.02.06 and below (also not to A.05.13). This shows up on Instant Pilots manufactured in Malaysia - with MY serial numbers and B.02.09 installed).
Pre-requisites	Requires A.06.02/B.01.02 or above on all 1100/1200 modules
00/PV Recommendation	No repeat OQ/PV tests are recommended after update

Table 78Instant Pilot (G4208A) B.02.06

Main firmware revision	4208A_B207_001 Res_4208A_B206_007
Date Introduced	August, 2007
Bugfix	 New RAM layout Add a warning dialog analysis is started with Hobbit and a collector is in the system. "Instant pilot is not able to fully control analysis of fractionation instruments [Continue] / [Abort]" Problem with hanging EMPV Clean when pump is in test mode SCR#0920: Status screen - the edit position in status setup screen is stored even if the screen is left SCR#1005: EMF limits for TCC (Maintenance) for Peltier Power Left and Right is now available SCR#1074: Leak test with isocratic pump did not abort automatically on error SCR#1075: Keyword Error "AREV?;ABLD?!" with A.06.01 in Details screen SCR#1078: Help text changed: for micro mode pressure test SCR#1078: Help text changed: EMPV cleaning instead of Leak Test SCR#1080: Help text changed: Leak Test for capillary/nano pump with EMPV SCR#1080: Help text changed: Leak Test for capillary/nano pump with EMPV SCR#1080: Help text changed: Leak Test for capillary/nano pump with EMPV SCR#1080: Help text changed: Leak Test for capillary/nano pump with EMPV SCR#1080: Problem with multi fraction cllector instruments to allow operation with up to three collectors and one recovery collector (was already solved in A.05.12) SCR#1091: AFC: Status view should show RINSE and WASTE status SCR#1093: Print of Sequence table (table is empty) does not work SCR#1095: Status - Thermostat - displayed value changed back SCR#1097: TCC Col ID: no entries possible in column tag SCR#1099: Dual loop: change loop does not work SCR#1099: Dual loop: change loop does not work
New Features	None
Known Problems	None
Pre-requisites	Requires A.06.02/B.01.02 or above on all 1100/1200 modules
00/PV Recommendation	No repeat OQ/PV tests are recommended after update

Firmware Changes

Table 79Instant Pilot (G4208A) B.02.05


Main firmware revision	4208A_B205_002 Res_4208A_B205_002
Date Introduced	June, 2007
Bugfix	None
New Features	None
Known Problems	 See "Thermostatted Column Compartment TCC / TCC SL (G1316A/G1316B)" on page 60. SCR#686: Status view: 4 bottles empty is not displayed complete. Press Control button and select System: Get Ready screen to see all not ready conditions. SCR#785: Fast Composition Change is not executed when overlap is enabled for the WPS. No error message is displayed. SCR#842: G4208A was connected to an 1100 LC consisting of isocratic pump. When putting the upper pressure limit as 'OFF' in the method view, the pump goes into an error state (pressure above upper limit). SCR# 848: G4208A hangs (screen corrupted, no reaction on further input), do the following actions: Configure > Module (with LAN card installed) Select "LAN Settings" Press Help button "i" Exit Help screen Press Enter button Select YES SCR# 856: When selecting "Injection Mode/Injector Program" on a sampler with no injector program a correct error "Missing Injector Program" occurs. When now pressing "Cancel", every parameter I try to change in the sampler brings a "Missing Injector Program" on "Done". This could only be undone by changing to "Needle Wash" and then back to "Standard" or by using "Control/System:Set Defaults".
Pre-requisites	Requires A.06.02/B.01.02 or above on all 1100/1200 modules
00/PV Recommendation	No repeat OQ/PV tests are recommended after update

Control Module (G1323B)

Table 80Control Module (G1323B)

Main firmware revision	LCB402EN.BIN (NO FURTHER FW RELEASE IN FUTURE, REPLACED INSTANT PILOT G4208A)
Date Introduced	July 19, 2005
Bugfix	 Pooling with AFraCo did not work if no sampler is within system. DaVinci shows missleading error messages when setting up bottle fillings for a G1361 ISO HF pump (PVCS 1776). Problem with large calibration intervals - "every x samples" - when using G1313A/G1329A/G1389A/G2260A with a 100 vial tray. The sequence goes into an infinite loop when: [sample range last position] + [calibration interval] > 99 (PVCS 1778). G1389A injector program wash in vial display problem (PVCS 1779). Error when executing EMPV cleaning on a G2226A Nano Pump (PVCS 1780).
New Features	 Support for G1315C, G1365C detectors Support for new CAN protokoll - old can protokoll is still working Support for Injector Purge Kit including G1156A valve Enable overlap injection for Dual Loop Sampler G2258A
Known Problems	 Not compatible with G4240 Chip Cube. No more analysis can be started after using "Wait for repeated start request" AND aborting the analysis while waiting for the start request coming over the remote line. Everything works fine when an analysis is aborted after start request was received (PVCS 1812).
Compatibility Issues	 The new relase has been tested with ChemStation B.01.03 and firmware A.06.01. Using the new G1323B release (B.04.01/02) with firmware A.05.11 and below may show incompatibilities. Therefore we recommend to install the B.04.01 only on those G1323Bs that are connected to systems with A.06.01.
00/PV Recommendation	No repeat OQ/PV tests are recommended after update

Firmware Changes



1290 Infinty Change Information

Document History 72 Firmware Revision Overview 73 Core Changes 75 G4220A Infinity Binary Pump 76 G4212A Infinity DAD 79 G4226A Infinity Autosampler 82 G1316C Infinity TCC 84 1290 Infinity LC - Compatibility Information 87

This chapter provides the details of the various firmware revisions for the Agilent 1290 Infinity System.



Document History

The table below lists all changes that have been made to this document.

Date	Description	Author
25-Jan-2010	Updated Compatibility Information in sections	W. Albrecht
20 0011 2010	 "Instant Pilot (G4208A) B.02.09" 	
17-Dec-2009	Release of new firmware for	W. Albrecht
	 "G1316C Infinity TCC A.06.17" 	
	"G4220A Infinity Binary Pump B.06.27"	
07-Dec-2009	Release of new firmware for	W. Albrecht
	"G4212A Infinity DAD B.06.26"	
29-Oct-2009	Release of new firmware for	W. Albrecht
	• "G1316C Infinty TCC A.06.16"	
13-Oct-2009	Updated sections	W. Albrecht
	 "G4212A Infinity DAD B.06.25" 	
	 "Instant Pilot (G4208A) B.02.09" 	
	Added section	
	"G4226A Infinity Autosampler A.06.15"	
12-Oct-2009	Added build numbers of new firmware	W. Albrecht
18-Sep-2009	Release of new firmware for	W. Albrecht
	"Core Changes B.06.25"	
	 "G4220A Infinity Binary Pump B.06.25" 	
	 "G4212A Infinity DAD B.06.25" 	
	 "G4226A Infinity Autosampler A.06.16" 	
	 "G1316C Infinity TCC A.06.15" 	
	• "Instant Pilot (G4208A) B.02.09"	
02-Sep-2009	Release of new firmware for	W. Albrecht
	"G4220A Infinity Binary Pump B.06.24"	
31-Jul-2009	Initial Information "Firmware Revision Overview"	W. Albrecht

Table 81 Document History

Firmware Revision Overview

Туре	Module	Product#	Revision	Build	Filename (.DLB)	Initial New
Main						
	1290 Infinity DAD	G4212A	B.06.26	030	4212A_B626_030	Ν
	1290 Infinity DAD	G4212A	B.06.26	004	4212A_B626_004	Ν
	1290 Infinity DAD	G4212A	B.06.25	003	4212A_B625_003	Ν
	1290 Infinity DAD	G4212A	B.06.23	006	4212A_B623_006	I
	1290 Infinity Binary Pump	G4220A	B.06.27	001	4220A_B627_001	Ν
	1290 Infinity Binary Pump	G4220A	B.06.25	003	4220A_B625_003	Ν
	1290 Infinity Binary Pump	G4220A	B.06.24	003	4220A_B624_003	Ν
	1290 Infinity Binary Pump	G4220A	B.06.23	006	4220A_B623_006	I
	1290 Infinity Autosampler	G4226A	A.06.16	001	4226A_A616_001	Ν
	1290 Infinity Autosampler	G4226A	A.06.15	001	4226A_A615_001	N
	1290 Infinity Autosampler	G4226A	A.06.14	001	4226A_A614_001	I
	1290 Infinity TCC	G1316C	A.06.17	001	1316C_A617_001	Ν
	1290 Infinity TCC	G1316C	A.06.16	001	1316C_A616_001	Ν
	1290 Infinity TCC	G1316C	A.06.15	001	1316C_A15_001	Ν
	1290 Infinity TCC	G1316C	A.06.14	001	1316C_A14_001	I
	Instant Pilot	G4208A	B.02.09	003	4208A_B209_003	Ν
	Instant Pilot	G4208A	B.02.08	008	4208A_B208_008	I
Resident						
	1290 Infinity DAD and Binary Pump		B.06.23	001	Res_B623_001	I
	1290 Infinity Autosampler and TCC		A.06.10	004	Res_A610_004	I

Table 82 Firmware Revision Overview

1 1290 Infinty Change Information

Firmware Revision Overview

Table 82 Firmware Rev	vision Ove	rview
-----------------------	------------	-------

Туре	Module	Product# Re		Revision Build	Filename (.DLB)	Initial New
	Instant Pilot	G4208A	B.02.09	003	Res_4208A_B209_003	Ν
	Instant Pilot	G4208A	B.02.08	002	Res_4208A_B208_002	I

Core Changes

Main firmware revision	4220A_B627_001, 4212A_B626_004			
Resident firmware revision	Res_B623_001			
Date Introduced	December 2009			
Bugfix	 PVCS #1804, #1858: Fixed 'hanging LAN interface'. Occasionally the LAN interface was hanging when there was loads of broadcast traffic. The LAN interface was completely blocked and only a power cycle helped after that. PVCS #1873: Fixed deleting the time table occasionally resulted in crashes when downloading the next method. This bug only occurred if a special command was used for deleting the time table and if a method without time table was loaded after a method with time table. This bug only occurred in firmware revisions B.06.23, B.06.24 and B.06.25. 			
New Features	• None			
Known Problems	None			
0Q/PV Recommendation	No repeat OQ/PV tests are recommended after update			

Table 83Core Changes B.06.26/B.06.27

Table 84Core Changes B.06.25

Main firmware revision	4220A_B625_003, 4212A_B625_003
Resident firmware revision	Res_B623_001
Date Introduced	September 2009
Bugfix	 Fixed sporadic problems with writing into EEPROMs and reading from empty EEPROMs. Fixed sporadic problem with RF tags. Sometimes the content of the RFID tags was unwanted deleted.
New Features	 Implemented new events EV10180, EV10181, EV10182, EV10183 for showing a change in the not-ready conditions. The large not-ready conditions cover 128 bit positions. The new events show each change in any bit-position.
Known Problems	None
00/PV Recommendation	No repeat OQ/PV tests are recommended after update

G4220A Infinity Binary Pump

Table 85	G4220A Infinity	Binary	Pump B.06.27
----------	-----------------	--------	--------------

Main firmware revision	4220A_B627_001			
Resident firmware revision Res_B623_001				
Date Introduced	December 2009			
Bugfix (Core)	• See "Core Changes B.06.26/B.06.27" on page 75.			
Bugfix	 TeamTrack #01342 (PVCS #1896): There was a wrong flow value in the method after execution of 'prime', 'leak test' or 'primary air removal'. TeamTrack #01338 (PVCS #1892): The EMF counter values disappeared after power-cycle. The module occasionally showed unwanted effects (e.g. pulsing pressure, deny writing of some diagnostic buffers) after ca. 24 days continuous running 			
New Features	• None			
Known Problems	None			
00/PV Recommendation	No repeat OQ/PV tests are recommended after update			

Table 86 G4220A Infinity Binary Pump B.06.25

Main firmware revision	4220A_B625_003
Resident firmware revision	Res_B623_001
Date Introduced	September 2009
Bugfix	 See "Core Changes B.06.25" on page 75. PVCS #1836: Fixed that pump wrongly fell into error state when seal wash was enabled. PVCS #1832: Fixed that the seal wash function mixed up operation modes. The modes "On together with PUMP On/Standby" and "On all the time" were mixed up. PVCS #1829: Quick-step is now been switched off during a solvent gradient. PVCS #1814: Fixed that "prime" was only working once. If "prime" was stopped before normal end, it did not work anymore until next power-off. PVCS #1812: Fixed that the mixer name was not updated if the mixer was changed without power-off. Fixed that seal wash motors were sporadically and wrongly classified as 'defect' or 'absent'.
New Features	• None
Known Problems	None
00/PV Recommendation	No repeat OQ/PV tests are recommended after update

G4220A Infinity Binary Pump

Table 87 G4220A Infinity Binary Pump B.06.24

Main firmware revision	4220A_B624_003		
Resident firmware revision	Res_B623_001		
Date Introduced	September 2, 2009		
Bugfix	 Enlarged the duration for the overdrive current for the solvent selection valve according to the actual switching time of the valve from 10 ms to 65 ms. Fixed the error that the swift lock was not limited to two seconds. During analytical operation this time limit is never reached anyway. The time limit ensures proper leak testing in production and is only relevant for this special case. Enlarge the list of allowed purge valves with purge valve type "5067-4119". Up to now, the production used a preliminary prototype ID for the purge valve. The final ID is now fixed and was be added to the list of allowed purge valves 		
New Features	• None		
Known Problems	None		
00/PV Recommendation	No repeat OQ/PV tests are recommended after update		

Table 88 G4220A Infinity Binary Pump B.06.23

Main firmware revision	4220A B623 006
Resident firmware revision	Res_B623_001
Release Date	July 21, 2009
Bugfix	initial revision
New Features	initial revision
Known Problems	None Documented
OQ/PV Recommendation	No repeat OQ/PV tests are recommended after update

G4212A Infinity DAD

Main firmware revision	4212A_B626_030
Resident firmware revision	Res_B623_001
Release Date	May 2012
General	Must be used with optical units that have the new VSA micro slit assembly. This firmware assures compatibility for both slit versions.
Bugfix	• None
New Features	 Support of future new VSA micro slit assembly. This new VSA micro slit assembly will replace the current slit assembly (planned for July/August 2012).
Known Problems	None Documented
00/PV Recommendation	No repeat OQ/PV tests are recommended after update

Table 89 G4212A Infinity DAD B.06.26 [030]

Table 90	G4212A I	nfinity	DAD	B.06.26
----------	----------	---------	-----	---------

Main firmware revision	4212A_B626_004			
Resident firmware revision	Res_B623_001			
Release Date	December 2009			
Bugfix (Core)	See "Core Changes B.06.26/B.06.27" on page 75			
New Features	 Support for 60 mm Cartridge Flow Cell If the 60 Cartridge Flow Cell is used with detector firmware B.06.25 and below, the detector output (digital and anlog) is normalized to 1 cm. This means the peak hight would be the same as on the 10 mm Cartridge Flow Cell. 			
Known Problems	None Documented			
00/PV Recommendation	No repeat OQ/PV tests are recommended after update			

1 1290 Infinity Change Information

G4212A Infinity DAD

Table 91G4212A Infinity DAD B.06.25

Main firmware revision	4212A_B625_003
Resident firmware revision	Res_B623_001
Release Date	September 2009
Bugfix	See "Core Changes B.06.25" on page 75.
New Features	• None
Known Problems	None Documented
00/PV Recommendation	No repeat OQ/PV tests are recommended after update

Table 92 G4212A Infinity DAD B.06.23

Main firmware revision	4212A_B623_006
Resident firmware revision	Res_B623_001
Release Date	July 21, 2009
Bugfix	initial revision
New Features	initial revision
Known Problems	None Documented
00/PV Recommendation	No repeat OQ/PV tests are recommended after update

G4226A Infinity Autosampler

Main firmware revision	4226A A616 001		
Resident firmware revision	Res A610 004		
Release Date	September 2009		
Bugfix	 PVCS #1861: Fixed that sporadically a software watchdog occurred when switching the valve to bypass after sample was flushed out (in the modes "overlapped injection after sample is flushed out" or "automated delay volume reduction"). PVCS #1750, #1834: Fixed that a mix in flush port let the module crash. PVCS #1715: Fixed that the module showed 'ready' during heating/cooling when switching the thermostat off and immediately on again. Since the module is still heating/cooling the module now correctly shows 'not ready'. PVCS #1686: Fixed that the module showed 'not ready' with temperature control set to 'not controlled'. If the thermostat is switched off, the temperature control is set to 'not controlled' and the "enable analysis within +/- 1 degree" is enabled, the module wrongly showed 'not ready' instead of 'ready'. PVCS #1864: Allow manual moving of the theta arm during maintenance procedures "change needle" and "change loop". PVCS #1860: (G4226A only) Fixed that multi-draw is now correctly suppressed if no large seat capillary is installed. PVCS #1865: Implemented to perform a 'RESET' after each maintenance procedure finished. This is wanted for safety reasons to prevent the needle from possible damage after maintenance procedures. 		
New Features	• None		
Known Problems	None Documented		
00/PV Recommendation	No repeat OQ/PV tests are recommended after update		

Table 93 G4226A Infinity Autosampler A.06.16

Main firmware revision	4226A_A615_001			
Resident firmware revision	Res_A610_004			
Release Date	August 2009			
Bugfix	Check for blind seat during initializationfailed due to wrong dimensions.			
New Features	• None			
Known Problems	None Documented			
00/PV Recommendation	No repeat OQ/PV tests are recommended after update			

Table 94 G4226A Infinity Autosampler A.06.15

Table 95 G4226A Infinity Autosampler A.06.14

Main firmware revision	4226A_A614_001
Resident firmware revision	Res_A610_004
Release Date	July 21, 2009
Bugfix	initial revision
New Features	initial revision
Known Problems	None Documented
00/PV Recommendation	No repeat OQ/PV tests are recommended after update

G1316C Infinty TCC

Main firmware revision	1316C_A617_001		
Resident firmware revision	Res_A610_004		
Release Date	December 2009		
Bugfix	 Implemented restoring mechanism for lost tag contents. If the module was switched off whilst the RFID tag was accessed for writing, the content of the tag was lost. Now, a safe restoring mechanism is implemented. 		
	 Wrong number of the error event for "valve initialization failed". Now the correct error event EE_VALVE_INIT_FAILED is sent with the correct number EE 2875 instead of the wrong EE 2860. 		
	 TeamTrack #01141, #01146, #01344 (PVCS #1679, #1685, #1898): Increased the following ranges: column length to 500 mm, column diameter to 50.0 mm, max. pressure to 2000 bar and max temperature to 250°C 		
New Features	 Implemented state events ES_VALVE_PRESENT (ES 2879) and 		
	ES_VALVE_NOT_PRESENT (ES 2878) for showing presence or absence of a supported valve.		
Known Problems	None Documented		
00/PV Recommendation	No repeat OQ/PV tests are recommended after update		

Table 96G1316C Infinity TCC A.06.17

Table 97G1316C Infinity TCC A.06.16

Main firmware revision	1316C_A616_001	
Resident firmware revision	Res_A610_004	
Release Date	October 2009	
Bugfix	• PVCS #1889: Up to firmware A.06.15, the ports #1 and #2 of the 2 pos/6 port ultra-high pressure valve 1200 bar (5067-4117) were interchanged (1290 Infinity TCC).	
New Features	• None	
Known Problems	None Documented	
00/PV Recommendation	No repeat OQ/PV tests are recommended after update	

Table 98G1316C Infinity TCC A.06.15

Main firmware revision	1316C_A15_001			
Resident firmware revision	Res_A610_004			
Release Date	September 2009			
Bugfix	• PVCS #1811: The valve initialization did not finish after power-up, if the special toggle mechanism with negative valve position was used before power-off.			
New Features	• None			
Known Problems	None Documented			
00/PV Recommendation	No repeat OQ/PV tests are recommended after update			

1 **1290 Infinty Change Information** G1316C Infinty TCC

Table 99G1316C Infinity TCC A.06.14

Main firmware revision	1316C_A14_001
Resident firmware revision	Res_A610_004
Release Date	July 21, 2009
Bugfix	• initial revision
New Features	• initial revision
Known Problems	None Documented
00/PV Recommendation	No repeat OQ/PV tests are recommended after update

1290 Infinity LC - Compatibility Information

The table below lists the compatibility requirements for the 1290 Infinity LC System.

1290 Infinity LC System	Revision	Comment
G4212A Infinity DAD	B.06.23 [*]	
G4220A Infinity Binary Pump	B.06.23 [*]	
G4226A Infinity ALS	A.06.14 [*]	
G1316C Infinity TCC	A.06.14 *	
G4208A Instant Pilot	B.02.08 [*]	1290 release usable for firmware updates
Agilent 1100/1200 modules	B.06.2x	modules with on-board LAN
Agilent 1100/1200 modules	A.06.1x	
Agilent ChemStation	B.04.02 *	
• Agilent LabAdvisor / System Utilities	B.01.03 *	usable for firmware updates
LAN/RS-232 Firmware Update Tool	2.6	usable for firmware updates

 Table 100
 Firmware/Software Requirements for 1290 Infinity LC System

* initial revision or revision that supports the 1290 Infinity modules the first time.

NOTE

Due to a new driver concept the initial Agilent ChemStation B.04.02 release does not support all combinations of 1290 Infinity LC System with 1100/1200 modules, see Figure 1 on page 88.

1 1290 Infinty Change Information

1290 Infinity LC - Compatibility Information

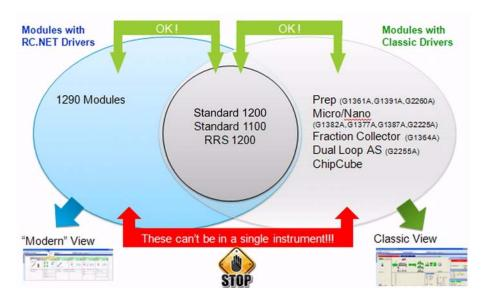



Figure 1 Agilent ChemStation B.04.02 vs. 1290 and 1100/1200 modules

For a complete compatibility matrix contact your local Agilent ChemStation Support.



1120 Compact LC Change Information

Document History 90	
Firmware Revision B.06.25	91
Firmware Revision B.06.22	93
Firmware Revision B.06.21	95
Firmware Revision B.06.20	97

This chaper provieds the details of the various firmeare revisions for the Agilent 1120 Compact LC.



Document History

The table below lists all changes that have been made to this document.

 Table 101
 Document History

Date	Description	Author
27-0ct-2009	Update of build numbers for revison B.06.25	W. Albrecht
18-Sep-2009	Firmware Revision B.06.25" on page 91	W. Albrecht
02-Jun-2009	"Firmware Revision B.06.22" on page 93	W. Albrecht
04-Jul-2008	"Firmware Revision B.06.21" on page 95	W. Albrecht
01-Mar-2008	Initial"Firmware Revision B.06.20" on page 97	W. Albrecht

Firmware Revision B.06.25

Туре	Module	Product#	Revision	Build	Filename (.DLB)
Main	Compact LC	G4286A	B.06.25	003	4286A_B625_003
	Compact LC	G4287A	B.06.25	003	4287A_B625_003
	Compact LC	G4288A	B.06.25	003	4288A_B625_003
	Compact LC	G4289A	B.06.25	003	4289A_B625_003
	Compact LC	G4290A	B.06.25	003	4290A_B625_003
Resident	Compact LC		B.06.23	001	Res_B623_001

Table 102 Firmware Revision B.06.25

1 **1120 Compact LC Change Information** Firmware Revision B.06.25

Changes B.06.25

Table 103Changes B.06.22

Main firmware revision	B.06.25
Resident firmware revision	B.06.23_001
Release Date	September 2009
Bugfix (CORE)	 Fixed sporadic problems with writing into EEPROMs and reading from empty EEPROMs. Fixed sporadic problem with RF tags. Sometimes the content of the RFID tags was unwanted deleted.
Bugfix (Main FW)	• PVCS #1833: Enlarged the duration for the overdrive current for the solvent selection valve according to the actual switching time of the valve from 10 ms to 65 ms.
New Features (CORE)	• Implemented new events EV10180, EV10181, EV10182, EV10183 for showing a change in the not-ready conditions. The large not-ready conditions cover 128 bit positions. The new events show each change in any bit-position.
When is an upgrade required	• If a malfunction is corrected by a new version.
Known Problems	None Documented
00/PV Recommendation	No repeat OQ/PV tests are recommended after update

Firmware Revision B.06.22

Туре	Module	Product#	Revision	Build	Filename (.DLB)
Main	Compact LC	G4286A	B.06.22	002	4286A_B622_002
	Compact LC	G4287A	B.06.22	002	4287A_B622_002
	Compact LC	G4288A	B.06.22	002	4288A_B622_002
	Compact LC	G4289A	B.06.22	002	4289A_B622_002
	Compact LC	G4290A	B.06.22	002	4290A_B622_002
Resident	Compact LC		B.06.20	001	Res_B620_001

Table 104 Firmware Revision B.06.22

1 1120 Compact LC Change Information

Firmware Revision B.06.22

Changes B.06.22

Table 105 Changes B.06.22

Main firmware revision	B.06.22
Resident firmware revision	B.06.20_001 (not changed)
Release Date	June 2, 2009
Bugfix	 "PVCS #1723: Fixed the bug that due to board change (Rev B to Rev C) the degasser made an error of 40% for the pressure. Also the instrument showed an error (invalid pressure) after power on. Fixed by FW internal detection of board revision and use an adapted setup for the degasser and added a fixed time to let the pressure sensor stabilize its output after switching-on. "No PVCS : Fixed an error in the operating system trace (TraceOS/oslog debugging feature). This error only occurred in revisions B.06.20 and B.06.21: If more than 11 warnings were written to the trace, the system started to write all further warnings to wrong memory locations. This could lead to serious errors and crashes (mostly panics with "unexpected exception" 0x92000113 "data store translation miss exception").
New Features	• none
When is an upgrade required	• If a malfunction is corrected by a new version.
Known Problems	None Documented
00/PV Recommendation	No repeat OQ/PV tests are recommended after update

Firmware Revision B.06.21

Filename (.DLB)
4286A_B621_001
4287A_B621_001
4288A_B621_001
4289A_B621_001
4290A_B621_001
Res_B620_001

Table 106 Firmware Revision B.06.22

1 1120 Compact LC Change Information

Firmware Revision B.06.21

Changes B.06.21

Table 107 Changes B.06.21

Main firmware revision	B.06.21
Resident firmware revision	B.06.20_001 (not changed)
Release Date	July 4, 2008
Bugfix	 No PVCS: If the degasser stayed switched off for a longer period, occasionally the degasser does not reach the ready condition after switching on again. This was caused by solvent condensation in the degasser and the instrument shows error event EE 8053 (Degasser timeout). Changed the control of the degasser to reach the ready condition even with prior solvent condensation. PVCS #1677: Fixed the bug that the pump does not stop if only one solvent gets empty (reaches 0). Now the pump stops as soon as one of the solvents gets empty.
New Features	• none
When is an upgrade required	• If a malfunction is corrected by a new version.
Known Problems	None Documented
00/PV Recommendation	No repeat OQ/PV tests are recommended after update

Firmware Revision B.06.20

Tune	Madula	Dreduct#	Devision	D:La	Fileneme (DI D)
Туре	Module	Product#	Revision	Dulla	Filename (.DLB)
Main	Compact LC	G4286A	B.06.20	001	4286A_B620_001
	Compact LC	G4287A	B.06.20	001	4287A_B620_001
	Compact LC	G4288A	B.06.20	001	4288A_B620_001
	Compact LC	G4289A	B.06.20	001	4289A_B620_001
	Compact LC	G4290A	B.06.20	001	4290A_B620_001
Resident	Compact LC		B.06.20	001	Res_B620_001

Table 108 Firmware Revision B.06.20

Changes B.06.20

Table 109 Changes B.06.20

Main firmware revision	B.06.20
Resident firmware revision	B.06.20_001
Release Date	March 2008
Bugfix	initial revision
New Features	• initial revision
Known Problems	None Documented
00/PV Recommendation	No repeat OQ/PV tests are recommended after update

1 1120 Compact LC Change Information

Firmware Revision B.06.20

www.agilent.com

In This Book

This bulletin contains information about the firmware revision for the Agilent HPLC System.

© Agilent Technologies 2006 -2014

Printed in Germany Edition 04/29/2014





Agilent Technologies